# RESEARCH

# **Open Access**

CrossMark

# Crime topic modeling

Da Kuang<sup>1</sup>, P. Jeffrey Brantingham<sup>2\*</sup> and Andrea L. Bertozzi<sup>1</sup>

# Abstract

The classification of crime into discrete categories entails a massive loss of information. Crimes emerge out of a complex mix of behaviors and situations, yet most of these details cannot be captured by singular crime type labels. This information loss impacts our ability to not only understand the causes of crime, but also how to develop optimal crime prevention strategies. We apply machine learning methods to short narrative text descriptions accompany-ing crime records with the goal of discovering ecologically more meaningful latent crime classes. We term these latent classes 'crime topics' in reference to text-based topic modeling methods that produce them. We use topic distributions to measure clustering among formally recognized crime types. Crime topics replicate broad distinctions between violent and property crime, but also reveal nuances linked to target characteristics, situational conditions and the tools and methods of attack. Formal crime types are not discrete in topic space. Rather, crime types are distributed across a range of crime topics. Similarly, individual crime topics are distributed across a range of formal crime types. Key ecological groups include identity theft, shoplifting, burglary and theft, car crimes and vandalism, criminal threats and confidence crimes, and violent crimes. Though not a replacement for formal legal crime classifications, crime topics provide a unique window into the heterogeneous causal processes underlying crime.

Keywords: Machine learning, Non-negative matrix factorization, Text mining, Crime

# Background

Upon close inspection, the proximate causes of crime can be traced to subtle interactions between situational conditions, behavioral routines, and the boundedly-rational decisions of offenders and victims (Brantingham and Brantingham 1993). Consider two crimes. In one event, an adult male enters a convenience store alone in the middle of the night. Brandishing a firearm, he compels the store attendant to hand over liquor and all the cash in the register (Wright and Decker 1997:89). This event may be contrasted with a second involving female sex worker who lures a john into a secluded location and takes his money at knife point, literally catching him with his pants down (Wright and Decker 1997:68). In spite of the fine-grained differences between these events, both end up classified as armed robberies. As a matter of law, the classification makes perfect sense. The law favors a bright line to facilitate classification of behavior into that which is criminal and that which is not (Casey and Niblett 2015;

\*Correspondence: branting@g.ucla.edu

<sup>2</sup> Department of Anthropology, University of California Los Angeles, 341 Haines Hall, Los Angeles, CA 90095-1553, USA

Full list of author information is available at the end of the article



Glaeser and Shleifer 2002). The loss of information that comes with condensing complex events into singular categories, however, may hamper our ability to understand the immediate causes of crime and what might be done to prevent them, though the quantitative tractability gained may certainly offset some of the costs.

The present paper explores methods for crime classification based directly on textual descriptions of crime events. Specifically, we borrow methods from text mining and machine learning to examine whether crime events can be classified using text-based latent topic modeling (e.g., Blei 2012). Our approach hinges on the idea that the mixtures of behavioral and situational conditions underlying crime events that are captured at least partially in textual descriptions of those events. These text descriptions of the event itself might be from the perspective of the offender, police or third party. We focus on text narratives produced by police. Although the description of any one event might be quite limited, over a corpus of events, the relative frequency of situational and behavioral conditions should be captured by the relative frequency of different words in the text-based descriptions of those events. Topic modeling of the text then allows

© The Author(s) 2017. This article is distributed under the terms of the Creative Commons Attribution 4.0 International License (http://creativecommons.org/licenses/by/4.0/), which permits unrestricted use, distribution, and reproduction in any medium, provided you give appropriate credit to the original author(s) and the source, provide a link to the Creative Commons license, and indicate if changes were made.

one to infer something about the latent behavioral and situational conditions driving those events.

Latent topic modeling offers two unique advantages over standard classification systems. First, latent topic models potentially allow novel typological class structures to emerge autonomously from lower-level data, rather than being imposed a priori. Simpler or more complex class structures, relative to the formal system in place, may be one result of autonomous classification. Such emergent class structures might be ecologically more meaningful, painting a clearer picture of the relationship between behavioral and situational elements and crime events. They might also be more free to change over time as the situations surrounding crime change. Adaptive crime classes might be problematic in a legal context, but valuable in terms of tracking the evolution of criminal behavior. Second, latent topic models allow for soft clustering of events. Common crime classification systems require so-called hard clustering into discrete categories. A crime either is, or is not a robbery. Softclustering, by contrast, allows for events to be conceived of as mixtures of different latent components, revealing nuanced connections between behaviors, settings and crime. An event that might traditionally be considered a robbery, for example, may actually be found to be better described as a mixture of robbery and assault characteristics.

The remainder of this paper is structured as follows. "Background" introduces text-based latent topic modeling at a conceptual level. This forms a basis for describing how the models may be applied to the problem of crime classification. Note that we forego a discussion of different theoretical traditions in criminology and merely assert that our interest is in leveraging textbased narratives to better characterize crime events. The analyses might ultimately support environmental, situational or social theories of crime, but we do not dwell on these connections here. "Latent topic modeling for text analysis" presents methodological details underlying non-negative matrix factorization as a method for topic modeling (Lee and Seung 1999). Here we also introduce methods for evaluating topic model classifications using the official classifications as a benchmark. We introduce a method to measure the distance between different classifications in terms of their underlying topic structure. "Methods" introduces the empirical case and data analysis plan. We analyze all crimes occurring in the City of Los Angeles between Jan 1, 2009 and July 19, 2014 using data provided by the Los Angeles Police Department (LAPD). "Data and analysis plan" presents results. The paper closes with a discussion of the implications of this work and future research directions.

# Latent topic modeling for text analysis

We focus on methods from computational linguistics as a potential source of quantitatively robust, but qualitatively rich information about crime. These methods allow crime classifications to emerge naturally from finegrained behavioral and situational information associated with individual crime events. Specifically, we apply latent topic modeling to short, text narratives written by police about individual crime events.

Latent topic modeling is a core feature of contemporary computational linguistics and natural language processing. It is a popular analytical approach deployed in the study of social media (Blei 2012; Hong and Davison 2010). The conceptual motivation for topic modeling is quite straightforward. Consider a collection of Tweets.<sup>1</sup> Each Tweet is a bounded collection of words (and potentially other symbols) published by a user. In computational linguistics, a Tweet is called a document and a collection of Tweets a corpus. When viewed at the scale of the corpus we might imagine that there are numerous conversations about a range of topics both concrete (e.g., political events) and abstract (e.g., the meaning of life). That these topics motivate the social media posts might not be obvious when examining any one individual Tweet. But viewed at the scale of the whole corpus the dimensions and boundaries of the topics might be resolvable. "Methods" will introduce the mathematical architecture for how topics are discovered from a corpus of documents. The key point to highlight here is that each topic is defined by a set of words that tend to co-occur in documents. The regular co-occurrence is presumed to reflect some higher level semantic or contextual connection between the words. Recognize then that each document reflects potentially a mixture of different topics by virtue of the words present in that document. That is, a document is not bound to only have the words from one topic. A single document can be both about political events and the meaning of life, with connection to these higher-level topics in different measures.

We make a conceptual connection between text-based activity Tweet and crime at two levels. The more abstract connection envisions an individual crime as the analog of a document. A collection of crimes, such as all reported crimes in a jurisdiction during 1 week, is therefore the analog of the documents in a corpus. We might imagine that the environment consists of a range of complex social, behavioral and situational factors, some very local and others global, which co-occur in ways that generate different types of crimes. These co-occurring factors are the analogs of the different topics that generate text

<sup>&</sup>lt;sup>1</sup> A Tweet is a discrete text-based post on the social media website Twitter.

documents such as Tweets. We therefore think of them as 'crime topics.' How crime topics actually generate crime might not be obvious when examining any one crime. We suppose that the proximate causes underlying any one crime sample from the broader set of commonly cooccurring social, behavioral and situational conditions. But when crimes are aggregated into a lager collection, the dimensions and boundaries of crime topics might be discernable. The key conceptual point to emphasize here is that crime topics are mixtures of behaviors and situations. Each crime is therefore a mixture of crime topics by virtue of the situations and behaviors present at the time of the crime.

The more concrete connection appeals directly to textbased descriptions of crimes as a source of information. Specifically, we treat text-based descriptions of crime compiled by reporting police officers as a record of *some fraction* of the behavioral and situational factors deemed most relevant to that crime. The narrative text associated with a single crime is literally a document in the convention of computational linguistics, while the narratives associated with a collection of crimes is literally a corpus. The text narrative for a single crime is likely to be insufficient to define text-based 'crime topics,' but such may be discernable over a large collection of narratives. Given this motivation, we seek to apply topic modeling directly to the text-based descriptions of crime accompanying crime records.

### Methods

The goal of the current section is to describe methods for building latent topic models using text-based descriptions of crimes. First, we introduce several preprocessing steps needed to clean text narratives to a state where they can be handled computationally. Second, we introduce term frequency-inverse document frequency (TF-IDF) weighting, the standard approach to counting words in text-based topic modeling. Third, we present Nonnegative Matrix Factorization (NMF) as our main topic modeling method. Finally, we outline cosine similarity as and average linkage clustering for measuring the distance between official recognized crime types (e.g., robbery, burglary, assault) based on the mixtures of topics represented by those events.

### Text preprocessing

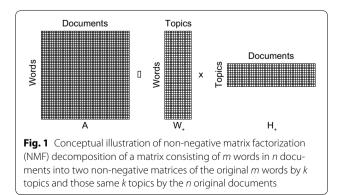
Text-based narratives are typically very noisy, including typos and many forms of abbreviation for the same word. To obtain reliable results that are less sensitive to noise, we run a few preprocessing steps on the raw text accompanying crime events including removal of so-called stop-words (see e.g., Rajman and Besançon 1998). Stopwords refer to the most common words in a language, which can be expected to be present in a great many documents regardless of their content or subject matter. We augment a standard list of stop-words (e.g. a, the, this, her, ...) with all the variations of the words "suspect" and "victim", since these two words are almost universally present in all descriptions of crime and do not provide useful contextual information (though they could be useful for other studies). The linguistic variations include all the prefixes such as "S", "SUSP", "VIC" and anything followed by a number (e.g. "V1", "V2"). All the stop-words are then discarded. We also discard any term appearing less than 5 times in the entire corpus. Finally, any document containing less than 3 words in total is discarded. This procedure runs in an iterative manner until no more terms or documents can be discarded.

# Term frequency-inverse document frequency (TF-IDF)

The term-document matrix, denoted as A, plays a central role in our analysis (see Manning et al. 2008). Each row of A corresponds to a unique word in the vocabulary, and each column of A corresponds to a document (Fig. 1). The (i, j)th entry of A is the term frequency (TF) of the *i*th word appearing in the *j*th document. Note that the term-document matrix ignores the ordering of words in the documents. Following convention, the (i, j)th entry of A is the inverse document frequency (IDF) weighting for each term in the vocabulary (Manning et al. 2008). This weighting scheme puts less weight on the terms that appear in more documents and more weight on terms appear infrequently in documents. The premise is that common terms have less discriminative power relative to rare words.

#### Topic discovery non-negative matrix factorization (NMF)

We focus on a particular linear algebraic method in unsupervised machine learning for topic discovery, namely nonnegative matrix factorization (NMF) (Lee and Seung 1999). The linear algebraic approach is computationally efficient and scalable to massive data sets, for example



the text descriptions of nearly one million crimes discussed below. The linear algebraic approach contrasts with probabilistic methods such as the popular latent Dirichlet allocation (LDA) (Blei et al. 2003), which is computationally expensive. Our approach does not yield a probabilistic interpretation and rigorously should be called a "document clustering" method. Recent research, however, has built connections between linear algebraic and probabilistic methods for topic modeling (Arora et al. 2013), supporting the usefulness of linear algebraic methods as an efficient way to compute topic models.

NMF is designed for discovering interpretable latent components in high-dimensional unlabeled data such as the set of documents described by the counts of unique words. NMF uncovers major hidden themes by recasting the term-document matrix A into the product of two other matrices, one matrix representing the relationships between words and topics and another representing the relationship between topics and documents in the latent topic space (Fig. 1) (Xu et al. 2003). In particular, we would like to find matrices  $W \in \mathbb{R}^{m \times k}_+$  and  $H \in \mathbb{R}^{k \times n}_+$ to solve the approximation problem  $A \approx WH$ , where  $\mathbb{R}_+$ is the set of all nonnegative numbers and m, n and k are the numbers of unique words, documents, and topics, respectively. The term-document matrix A is given as the input, while W and H enclose the latent term-topic and topic-document information. Specifically, W reflects the frequency of different words in each discovered topic, while *H* reflects the topic mix present in each document. Note that the number of topics *k* is typically many orders of magnitude smaller than the number of words m and number of documents n under consideration and thus topic modeling is a form of dimension reduction. Matrices W and H constitute the principal result of topic modeling and the distribution of words and documents in relation to topics is the primary focus of interpretation.

Numerous algorithms exist for solving  $A \approx WH$  (Cichocki et al. 2009; Kim et al. 2014). A general approach is to measure the difference between *A* and *WH* (Kim et al. 2014):

$$\min_{W,H>0} \|A - WH\|_F^2 \tag{1}$$

where  $\|\cdot\|_F$  is the Frobenius norm. A good topic model is one that minimizes the squared difference between the raw data contained in the term-document matrix *A* and product of candidate term-topic and documenttopic matrices, *W* and *H*. The problem resembles a leastsquares formulation and indeed a common solution approach relies on a non-negative least squares method. The optimization is computed iteratively by alternating between minimization given candidate entries of *W*  and then given candidate entries for H (Kuang and Park 2013):

$$\min_{W>0} \left\| W^T H^T - A^T \right\|_F^2, \tag{2}$$

$$\min_{H>0} \|WH - A\|_F^2.$$
(3)

This approach would take several hours to run on large-scale data sets consisting of millions of documents, which is the challenge we face here. We therefore employ a highly efficient hierarchical rank-2 NMF algorithm that is orders of magnitude faster (Kuang and Park 2013). The algorithm first constructs a hierarchy of topics in the form of a binary tree. Each node in the tree is scored on the basis of how distinctive it is as a topic from its sister and a node is no longer split if two well-differentiated daughters can no longer be found. Terminal leaf nodes of the tree are chosen to represent the flat topic model. Details of the algorithmic process are presented in (Kuang and Park 2013).

In theory, hierarchical rank-2 NMF could proceed to produce hundreds or thousands of topics depending on the size of the corpus of documents. Obviously, this would defeat the purpose of trying to reduce the dimensionality of the problem to a relatively small set of interpretable topics. One option is to set a relatively high threshold in the scoring system which then naturally terminates when all of the existing nodes in a tree can no longer be split to form well-differentiated topics (Kuang and Park 2013). We simply choose the maximum number of terminal nodes to be 20. Comparison with 50 and 100 topic models finds little additional meaningful differentiation.

# Cosine similarity and crime type clusters

Text-based topic modeling typically reveals that any one document is a mixture of different topics. Therefore, in principle, the distance between any two documents can be measured by comparing how far apart their topic mixture distributions are. Here we extend this idea to consider officially recognized crime types as mixtures of different crime topics. The distance between any two official crime types can be measured using the topic mixtures observed for those two crime types. We use cosine similarity (Steinbach et al. 2000) to compute such measures.

Consider two hypothetical crime types A and B. Type A might represent aggravated assault and type B might represent residential burglary. Each crime type is a collection of many individual events, each of which is potentially a mixture of one or more crime topics. To simplify

analysis, we assign each crime event to its dominant topic, defined as the topic which shares the greatest overlap in words with the narrative text for the crime. After assigning crimes to individual topics, inspection of all of the events formally classified as assault with a deadly weapon might show that 40% fall into crime topic i = 1, 30% fall into topic 4, 20% into topic 9, and 10% into topic 12. Similarly, for all the events formally classified as residential burglary, 5% might fall into topic i = 9, 15% into topic 12, 60% into topic 15 and 20% into topic 19. Assault with a deadly weapon and residential burglary are similar only in events falling into topics 9 and 12. More formally, the similarity between any two official crime types *A* and *B* is given as:

$$\cos\left(\theta\right) = \frac{\sum_{i=1}^{k} A_i B_i}{\sqrt{\sum_{i=1}^{k} A_i^2} \sqrt{\sum_{i=1}^{k} B_i^2}}$$

where  $A_i$  is the frequency at which events formally classified as crime type A belongs to topic i and equivalently for events formally classified as crime type  $B_i$ .

We choose cosine similarity over other measures such as KL-divergence and Chi square distances because cosine similarity is bounded, taking values between -1and 1, and is a good measure for graph-based crime type clustering (discussed below). Negative values reflect distributions that are increasingly diametrically opposed and positive values distributions that point in the same direction. Values of cosine similarity near zero reflect vectors that are uncorrelated with one another. In our case, cosine similarity will only assume values between 0 and 1 because NMF returns only positive valued matrices.

Viewing the collection of official crime types as a graph, where each crime type is a node and cosine similarities define the weights of the edges between nodes, we use average linkage clustering (Legendre and Legendre 2012) on this graph to partition the crime types into ecologically meaningful groups (see also Brennan

1987: 228). Crime types are clustered in an agglomerative manner. Initially, each crime type exists as its own isolated cluster. The two closest clusters are then merged in a recursive manner, with the new cluster adopting the mean similarity from all cluster members. The process continues until only C clusters are left. The number C can be chosen automatically by a cluster validation method such as predictive strength (Tibshirani and Walther 2005), or manually for easier interpretation. We manually set the number of clusters.

### Data and analysis plan

The above modeling framework is flexible enough in principle to handle any form of data (e.g., Chen et al. 2010), not just text. In spite of this flexibility, we do not stray far from its most common application in text mining. Here we exploit the presence of short text descriptions associated with individual crime events to compute text-based hierarchical NMF. Table 1 illustrates several examples of individual crime events and the associated text descriptions of the events.

We focus on the complete set of crimes reported to the Los Angeles Police Department (LAPD) from January 1, 2009 and July 19, 2014. The end date of the sample is arbitrary. Los Angeles is a city of approximately 4 million people occupying an area of 503 square miles. The Los Angeles Police Department is solely responsible for policing this vast area, though Los Angeles is both surrounded by and encompasses independent cities with their own police forces.

The total number of reported crimes handles by the LAPD during the sample period was 1,027,168. In a typical year, the LAPD collected reports on 180,000 crimes. On average 509 crimes were recorded per day, with crime reports declining over the entire period. During the first year of the sample, LAPD recorded on average 561.5 crimes per day. During the last year they recorded 463.8 crimes per day.

Table 1 Examples of official crime classifications and the narrative text tied to the event

Official crime classification	Accompanying narrative text
Homicide	VICT IS A [GANG NAME] GANG MEMBER WAS STANDING ON SIDEWALK SPRAY PAINTING GRAFFITI SUSPS DROVE BY THE VICT FIRED SHOTS AT VICT
Assault	VICT AND SUBJ ARE MTHR DAUGHTER VICT ATTPT TO DISCIPLINE SUBJ SUBJ BECAME ANGRY AND ATTPT TO CUT VICT
Robbery	SUSP ENTERED LOCATION PRODUCED HANDGUN DEMANDED MONEY FROM REGISTER REMOVED PROPERTY FROM LOCATION AND FLED TO UNKNOWN LOCATION
Burglary	UNK SUSP ENTERED VICS RESID BY BREAKING SCREEN ON WINDOW WALKED THROUGHTHE RESID EXITED REAR DOOR AND ENTERED DETACHED GARAGE SUSP EXITED WITH PROPERT
Burglary-theft from vehicle	SUSP USING PORCELAIN CHIPS BROKE VEHS WINDOW PRIOR TO SUSP GAINING ENTRY SUSP FLED THE LOC
Motor vehicle theft	SUSP ENTERED VIC VEH WITH UNK PRY TOOL AND REMOVED PROP FROM VEH SUSP PUNCHED IGNITION SWITCH
Theft	S ENTERED CLOTHING STORE AND TOOK APPROX 20 BLUE TSHIRT AND THEN FLED LOCATION WITHOUT PAYING

The crime coding system used by the LAPD includes 226 recognized crime types. This is considerably more finely resolved than either the FBI Uniform Crime Reports (7 Part I and 21 Part II offenses), or National Incident Based Reporting System (49 Group A and 90 Group B offenses). Aggravated assault, for example, is associated with four unique crime codes including assault with a deadly weapon, assault with a deadly weapon against a police officer, shots fired at a moving vehicle, and shots fired at a dwelling. These crime types could be considered a type of ground truth against which topic model classifications can be evaluated. We are interested in the degree of alignment of the LAPD crime types and topic models derived from text-based narratives accompanying those crimes.

In addition to this rich coding system, a large fraction of the incidents recorded in the sample include narrative text of the event. Of the 1,027,168 recorded crimes, 805,618 (78.4%) include some form of text narrative. On average 397.6 events per day contain some narrative text describing the event. The fraction of events containing narrative text increased over time from 76.6% of events, in the first 6 months of the sample, to 87.0%, in the last 6 months.

There are pointed differences in the occurrence of narrative text by official crime types (Table 2). Virtually all violent crimes are accompanied by narrative text. Robbery and homicide have associated narrative text for 98.9 and 98.2% of events, respectively. Assault and kidnapping have 97.8 and 97.4% of events associated with narrative text. Burglary shows narrative text occurrence on par with the most serious violence crimes (98.6%). For less serious property crimes, narrative text reporting falls off to 91.1% for theft and 74.3% for vandalism. The lowest occurrence of narrative text is seen for arson (37.8%) and motor vehicle theft (4.3%). In the former case, it must be acknowledged that most arson reporting responsibilities lie with the fire department, so low narrative load might be expected. In the latter case, either the vehicles are not recovered (about 40% of the cases) and therefore the circumstances of the theft are not known, or detailed circumstances beyond make, model and year of the car—all recorded in separate fields—are not deemed as relevant to recording of the crime.

Overall, the text narratives associated with crime events total 7,649,164 discrete words, after preprocessing (see above). These are unevenly distributed across events. The mean number of words contained in a single narrative is 18.57 (s.d. 6.72), while the maximum number of words is 41 (see Table 1). Individual words are also unevenly distributed, though not massively so (Table 3). For example, the word "unknown" is the most common word in the corpus appearing 635,099 times. However, this still represents only 8.3% of all words. The next most common word is "property" occurring 305,014 times, but represents only 4% of all words. Words that are strongly indicative of crime type are extremely rare. The word homicide appears only 45 times in the entire text corpus, a frequency of 5.88  $\times$   $10^{-6}$  overall. Burglary appears 252 times, robbery 286 times, assault 457 times, and theft 969 times. When they do appear, diagnostic words are not generally coincident with the corresponding formal classifications. For example, of the 1593 formally classified homicides in the dataset, only 11 of those events also find the word *homicide* as part of the narrative text. Thus, 1582 formally classified homicides are not explicitly marked as such in the narrative text. The 34 events that include the word homicide in the narrative, but are not classified as homicides, include 17 events labeled as "other" (primarily threatening letters or phone calls), nine aggravated assaults, seven vandalism events, and one robbery. In general, narrative text provides context rather

Table 2 Counts of events with and without accompanying narrative text by official crime type

	No narrative text	Narrative text	Total	Fraction with narrative text
Robbery	597	53,379	53,976	0.989
Burglary	1320	91,260	92,580	0.986
Homicide	28	1565	1593	0.982
Assault	1032	45,665	46,697	0.978
Kidnapping	45	1707	1752	0.974
Grand theft person	230	7754	7984	0.971
Theft	13,326	136,117	149,443	0.911
Burglary-theft from vehicle	20,192	126,912	147,104	0.863
Other miscellaneous crime	72,518	256,816	329,334	0.780
Vandalism	27,630	80,038	107,668	0.743
Arson	1111	675	1786	0.378
Motor vehicle theft	83,521	3730	87,251	0.043

 Table 3 The top twenty-five most common words in the full text corpus consisting of 7,649,164 discrete words

Word	Count	Proportion
Unknown	635,099	0.0830
Property	305,014	0.0399
Fled	277,770	0.0363
Vehicle	255,609	0.0334
Location	202,661	0.0265
Removed	197,171	0.0258
Entered	143,602	0.0188
Window	106,461	0.0139
Direction	106,412	0.0139
Door	96,918	0.0127
Residence	66,576	0.0087
Front	57,912	0.0076
Open	55,413	0.0072
Approached	55,261	0.0072
Rear	50,794	0.0066
Smashed	45,553	0.0060
Left	45,155	0.0059
Entry	40,341	0.0053
Store	36,515	0.0048
Stated	36,068	0.0047
Object	35,696	0.0047
Money	33,608	0.0044
Punched	33,317	0.0044
ltems	32,354	0.0042
Face	31,653	0.041

than strictly redundant typological detail. It is important to note, however, that narrative text and formal crime type classifications are unlikely to be completely decoupled. Ultimately, it is the job of police officers in the field to recognize and record behavioral and circumstantial evidence consistent with legal definitions of different crime types. Thus we should expect that specific narrative words correlate to some degree with formally recognized crime types. As a result, we may also expect there to be important differences across crime types in the character of their associated narrative text. Such variation could be explored further with text-based topic modeling.

# Results

# Hierarchical models for all crimes

Figure 2 presents a hierarchical topic model applied to all crime events in the LAPD corpus associated with narrative text. After preprocessing the data set includes 711,119 events. Each node in the tree represents a latent topic characterized by key words appearing in the topic. Summary statistics for the number of events, the percent violent and property crime, and the top-ten words for each topic node are shown in tabular format. The hierarchical structure is shown in graph form. Terminal leaf nodes are highlighted in gray.

The topic tree has three major components. The topics associated with the left branch (Nodes A–O) are linked to property crimes (Fig. 2). Words such as *property* and *vehicle* identify key targets of crime, while words such as *window, door, enter, remove,* and *fled* describe the behavioral steps or sequences involved in commission of a crime. The validity of the property crime label for this component may be tested by using the formally recognized crime types in the LAPD ground truth. For example, 93.4% of the events associated with terminal leaf node C are formally recognized by the LAPD as property crimes. None of the intermediate or terminal nodes in the left branch (Nodes A–O) captures less than 89.9% property crimes.

By contrast, the right branch (Nodes P-AG) stands out for its connection to violent crime (Fig. 2). Words such as *face, head* and *life* identify key targets of crime, while words such as *approach, verbal,* and *punch* identify sequences of behaviors involved in violent actions. The LAPD ground truth supports the broad label of topics P-AG as violent crime. For example, 90.5% of all the events associated with terminal topic S are formally recognized as violent crime types. With the exception of nodes P and Y, no other topic in this component captures less than 70% of formally recognized violent crimes. Terminal node Y appears to be an association of violations of court orders and/or annoying communications, which may be reasonable ecological precursors to or consequences of other violent crimes.

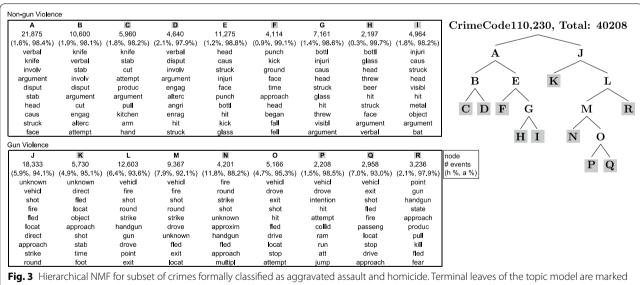
Intermediate node P is a bridge between crime topics that are clearly associated with violent crime (Nodes Q-AG) and a series of crime topics we label as deceptionbased property crime (Nodes AH-AL). Words indicative of shoplifting and credit card fraud stand out in this group of topics. Why such topics trace descent through a branch more closely with violent is unclear.

# Hierarchical models for aggravated assault and homicide

Figure 3 presents topic modeling results for the subset of crimes formally classified by the LAPD as aggravated assaults (LAPD code 230) and homicide (LAPD code 110). This is a semi-supervised analysis in the sense that we have used information external to narrative data to partition or stratify the collection of events into a priori groups. Our goal is to assess topic distinctions that arise within these serious violent crimes. A total of 40,208 events are classified as either aggravated assaults (38,626 events) or homicides (1582 events). Notionally, these events are separated on the basis of outcome (i.e., death), but such a distinction is not visible within

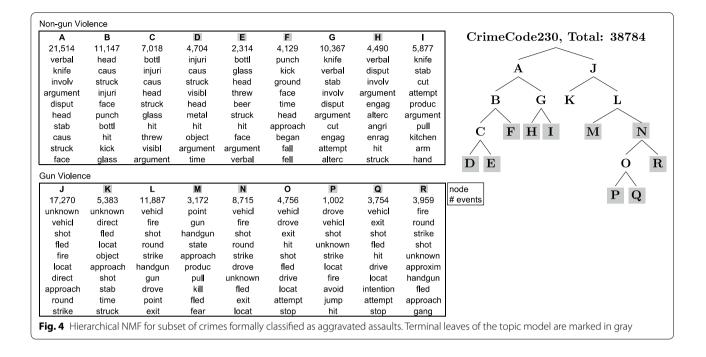
Α	в	C	D	E	E	G	H	1	J	к	L	М	Ν	0
357,473	102,600	78,045	24,555	254,873	94,146	160,727	42,152	118,575	14,302	104,273	66,414	31,638	34,776	37,859
(5.7%, 94.3%)	(6.1%, 93.9%)	(6.6%, 93.4%)	(4.4%, 95.6%)	(5.5%, 94.5%)	(5.0%, 95.0%)	(5.8%, 94.2%)	(0.9%, 99.1%)	(7.5%, 92.5%)	(1.9%, 98.1%)	(8.3%, 91.7%)	(7.3%, 92.7%)	(5.9%, 94.1%)	(8.5%, 91.5%)	(10.1%, 89.9
properti	window	smash	object	properti	door	properti	lock	properti	unlock	properti	properti	remov	locat	direct
unknown	smash	window	hard	door	resid	unknown	entri	remov	vehic	direct	ocat	properti	enter	unknown
remov	vehic	vehicl	unknown	remov	open	remov	gain	direct	enter	unknown	remov	vehicl	properti	fled
vehic	object	passeng	scratch	unknown	front	direct	too	unknown	remov	locat	enter	unsecur	fled	mean
window	passeng	properti	vehic	enter	rear	vehic	secur	locat	door	remov	fled	unknown	unknown	vehicl
fled	unknown	unknown	damag	locat	enter	ocat	cut	enter	properti	fled	unknown	permiss	direct	tool
direct	side	remov	sharp	fled	pri	fled	vehic	fled	unknown	enter	vehic	eft	remov	remov
enter	hard	side	break	direct	ransack	enter	unknown	vehic	open	vehic	unsecur	ent	vehic	properti
door	rear	rear	direct	open	window	lock	remov	unlock	possibl	mean	left	purs	resid	open
ocat	properti	fled	fled	resid	properti	entri	bike	mean	park	resid	permiss	room	lock	door
iolent Crimes				р					Deception-b	ased Property C	Crime			
Р	Q	R	S	Т	U	V	w	х	AH	A	AJ	AK	AL	node
353.726	258.395	109,207	48,141	61.066	29,593	31,473	149,188	64,409	95.331	41,328	54,003	31,289	22.714	# event
	(81.7%, 18.3%)				(88.4%, 11.6%)			(74.6%, 25.4%)	(8.2%, 91.8		%) (14.1%, 85.9			
store	punch	verbal	verbal	face	struck	punch	approach	phone	store	card	store	item	store	(1 ) (1 ) (1 )
pai	verbal	face	disput	punch	fist	face	demand	kill	pai	credit	pai	pai	merchandis	
item	face	punch	involv	time	close	time	monei	cal	item	info	item	conceal	pai	
punch	approach	involv	argument	fist	caus	kick	state	state	exit	account	conceal	select	exit	
approach	involv	disput	engag	struck	head	ground	phone	threaten	concea	purchas	exit	exit	enter	
face	argument	argument	push	head	hit	approach	fear	cell	select	obtain	select	locat	walk	
verba	disput	time	angri	caus	injuri	argument	kill	im	enter	check	merchandis		conceal	
exit	time	struck	alterc	close	time	fled	grab	fear	merchandi		enter	enter	properti	
locat	push	push	grab	hit	face	began	fled	life	locat	permiss	locat	regist	select	
time	struck	fist	enrag	injuri	visib	push	point	text	walk	bank	walk	fail	remov	
Y	z	AA	AB	AC	AD	AE	AF	AG			LAPD-20, Total	: 711199		
28648	35761	84779	31831	52948	16090	36858	32315	4543						
64.7% 45.3%)			)(73.8%, 26.2%)		(70.0%, 30.0%)		(75.2%, 24.8%)	(97.1%, 2.9%)		Â		_	P	
phone	kill	approach	monei	approach	grab	approach	approach	knife		6 E		0		AH
cell	state	demand	demand	grab	neck	foot	foot	stab		~ ~	_	~		$\sim$
cal	threaten	monei	point	foot	purs	fled	fled	pul	ć	DFG	R	w	A	Í ÁJ
order	im	grab	handgun	fled	necklac	punch	punch	produc		$\sim$	$\sim$	$\sim$		$\sim$
violat	fear	fled	gun	hand	hand	ask	ask	attempt		H	I S T	X A	A	AK AL
text	ca	point	fear	neck	pu	knife	properti	brandish			$\sim$ $\land$	$\sim $		
messag	life	foot	gave	purs	chain	state	locat	cut		J	K U	VYZAB	AC	
court	told	handgun	approach	pul	arm	properti	hand	pocket			<u></u>		$\leq \sum_{i=1}^{n}$	
time	gonna	gun	properti	properti	fled	locat	state	approach				A	D AE	
annoi	safeti	properti	give	locat	walk	pocket	push	arm			1 N		AF AG	

**Fig. 2** Hierarchical NMF topic structure for the entire corpus of events. The left branch captures property crimes. The right branch captures violent crimes. Deception-based property crimes form a distinct tree in the right branch. Tables show topic labels, number of events in each topic, number of events of the top 40 most frequent crime types in each topic, the percent of events for the topic that are formally classified as violent crime (v%) or property crime (p%), and the top-ten topic words. Terminal leaves of the topic model are marked in gray



in gray

the classification hierarchy. Rather, the key distinction is between topics involving weapons other than firearms (Nodes A–I) and those involving firearms (Nodes J–R). Homicide looms large in terms of legal and harm-based classification (Ratcliffe 2015; Sherman 2011), and plays a large role in public health debates (Cook et al. 2017; Jena et al. 2014), but it is not resolved within the larger volume of aggravated assaults. Homicides never make up more than 2.1% of any of the non-gun violence topics (Nodes A–I) (Fig. 3). Homicides never rise above 11.8% in the



gun violence topics (Nodes J–R). Notably, the greater lethality of guns is clearly visible when comparing the percent of homicides that are gun-related and those that are not. The most lethal crime topic is terminal node N, with key words *approach*, *handgun*, *multiple*, *shot*, and *fled*. Node P stands out with an emphasis on the use of vehicles as a weapon, but still tracing a pattern of descent linked to gun violence. Inspection of the top 100 words in this topic confirms that gun-related terms do not appear in topic P. The close connection to topic Q, which links guns and vehicles, is clearly through the common element of vehicles not guns.

Figure 4 shows that removing homicides from the subset of events does not fundamentally change the structure of the resulting topics. Indeed, it seems clear that assaults provide the overriding structure for crimes of interpersonal violence. This outcome may reflect the relatively low volume of homicides relative to aggravated assaults, but also the fact that homicides and aggravated assaults are ecologically very closely related (Goldstein 1994). Topic nodes A-I are notable for making fine-grained distinctions between the targets of violence, including *head*, face, hand, and arm, the weapons used, including metal object, bottle, and knife, and the action, including hit, threw, punch, kick, stab, and cut. The topics appear tactically very exacting. For example, the topics consistently show knives being used to target the body, while bottles/ blunt object are used to target the head (Ambade and Godbole 2006; Webb et al. 1999).

# Hierarchical model for homicides

Figure 5 presents the results of hierarchical NMF analysis of text narratives associated with formally classified homicides. There are clear distinctions that surface within formally classified homicides in spite of the much smaller numbers of events (1414 with more than three words). The primary split is between homicides involving firearms (Node A and all of its daughters) and those where firearms are not indicated (Node R). Node R in fact features words stab and head, which we know from the broader analysis of aggravated assaults are two terms associated with knife violence and blunt-force violence, respectively (see Figs. 3, 4). Node H implicate gangs exclusively in relation to gun violence. Nodes D, F and G highlight the central role of vehicles in gun violence. In each of these latter topics, words showing people emerging to attack or being attacked in cars, lending much behavioral and situational nuance to gun violence. By contrast, the adjacent branch (Nodes I-Q) appears to capture street-based homicides where the offender approached and fled on foot.

# Crimes as mixtures of topics

The above discussion points to key terms such as *knife*, *gun*, and *glass*, or *stab*, *shot*, *hit*, that are useful in discriminating types of events from a range of behaviors and settings associated with different crimes. However, terminal topics are not themselves discrete. Rather, there is considerable overlap in the words or terms that populate

different topics. This observation leads to a conceptualization of crimes as mixtures of crime different topics.

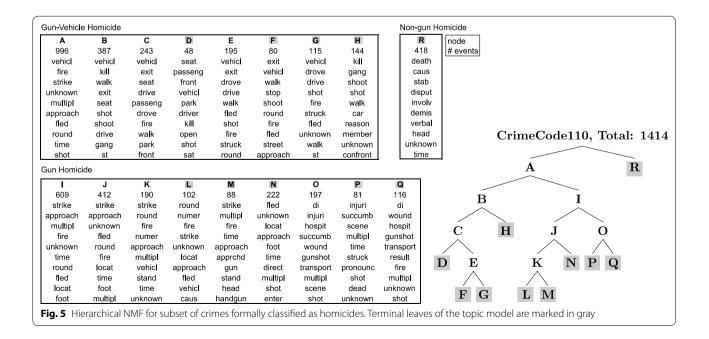
Table 4 shows a confusion matrix for formal crime types assigned by the LAPD against the topics associated with each crime event. A confusion matrix is typically used for evaluating the performance of a predictive algorithm (Fielding and Bell 1997). Here a confusion matrix is used to illustrate both how official crime types exist as mixtures of topics and how individual topics are associated with many different official crime types. We use a refined version of the leaf nodes from hierarchical clustering for all crime types and number the topics from 1 to 20 (see Fig. 2). We also restrict the confusion matrix to the thirty most common crime types in the dataset for readability. Clustering analyses below restrict the analysis to the forty most common crime types.

Official crime types mix topics in unique ways. Row counts in Table 4 give the number of events of a given official crime type that are assigned to different discovered crime topics. Recall that each crime event can be a mixture of different topics. However, we assign each event to a single topic based on overlap in narrative text words. Using this procedure, for example, 29,497 (32.94%) of the 89,552 events officially classified by the LAPD as burglary from vehicle are assigned to Topic 1. This topic is marked by words *smash/broke, rear/passenger/side/driver/fron t, window,* and *remove,* all of which provide clear target and behavioral information intuitively consistent with the official crime type. However, other topics also grab significant numbers of burglary from vehicle events. Topics 3 (7.25%), 5 (5.02%), 8 (14.14%), 10 (10.87%), 14 (8.79%),

and 19 (9.09%) each represent at least 5% of total events (Table 4). Topic 8 shares a connection on property crime with Topic 1, but otherwise emphasizes a very different focus, marked by words such as *force/gain, access/entry, tool, remove* and *property*. Topic 8 sounds considerably more generic and is consistent with burglary in general. Similarly, Topic 10 also grabs a large number of burglary from vehicle events, but here the focus is more clearly on vandalism, marked by words such as *kei* ([sic] i.e., *key*), *scratch* and *tire*. A more formal analysis of mixture characteristics is presented below.

Topic mixtures also characterize violent crimes. For example, aggravated assault (or assault with a deadly weapon) has events distributed evenly across Topics 2 (7689 events or 18.02%), 6 (8041 events, 18.84%) and 9 (8038 events, 18.83%). Topic 2 is characterized by words such as *punch/kick*, *hit/struck*, *face/head*, without prominent occurrence of words related to weapons. Topic 6, by contrast, features words such as *gun/handgun* as well as *approach*, *demand* and *money*. Topic 9 involves words such as *verbal*, *argument/dispute*, *grab*, *push*, and *hand*. While aggravated assaults appear to be evenly divided among these three topics, the topics themselves suggest heterogeneity in crime contexts. Topic 8 clearly stands out as related to robbery.

Crime topics are also not exclusively linked to individual crime types (Table 4). Rather single topics are spread across crime types at different frequencies. For example, 58.63% (24,497) of the Topic 1 events fall within burglary from vehicle. However, 12.99, 10.77 and 9.7% of Topic 1 events are classified as petty vandalism under \$400,



		build		card	alrect	approacn	'store'	entri	'verbal'	'vehicl'	<b>K</b>
	ʻsmash'	'face'	ʻopen'	'credit'	'unknown'	'demand'	ʻpai'	ʻgain'	ʻinvolv'	'park'	'state'
	'passeng'	'time'	'front'	ʻinfoʻ	ʻfled'	'monei'	'exit'	'properti'	ʻdisput'	'unlock'	'threaten'
	'side'	ʻfist'	ʻpri'	'account'	'tool'	'foot'	'conceal'	'remov'	'argument'	'driver'	'fear'
	'rear'	'struck'	ʻpryʻ	'permiss'	'mean'	'point'	'merchandis'	'forc'	,ysnd,	'kei'	ʻmʻ
	'front'	'head'	'rear'	ʻobtain'	'properti'	ʻgrab'	'select'	'access'	'engag'	'unknown'	'call'
	'driver'	'kick'	'unlock'	'purchas'	'broke'	ʻhandgun'	'enter'	'unknown'	ʻangriʻ	'scratch'	'life'
	'broke'	'close'	'tool'	'person'	'remov'	,unɓ,	'walk'	'made'	ʻgrab'	'tire'	'told'
	'unknown'	'hit'	'side'	'make'	ʻpry'	ʻfled′	'attempt'	'tool'	'alterc'	ʻinsid'	ʻsafeti'
	'remov'	'multipl'	'driver'	ʻident'	ʻpropʻ	'hand'	'regist'	'locat'	'hand'	'drove'	'knife'
	11	12	13	Т4	T5	T6	17	T8	Т9	T10	T11
Burglary from vehicle	29,497	148	6495	267	4499	36	22	12,663	7	9735	25
Burglary	4879	51	19,294	128	3032	77	914	11604	16	148	89
Battery	183	28,972	893	197	1565	5147	610	172	26,721	1427	1512
Petty theft	115	172	1726	1872	5943	1423	6966	669	330	1110	574
Identity theft	12	36	242	45,672	195	84	193	1561	17	156	535
Grand theft	84	138	1241	1435	4946	1543	1526	1310	178	1173	561
Robbery	79	4928	442	77	746	23,112	1949	139	639	1231	1406
Vandalism (\$400 and over)	5419	362	1589	84	2925	310	168	320	962	7712	159
Assault with deadly weapon	393	7689	421	82	1783	8041	331	74	8038	5537	2655
Vandalism (less than \$400)	6534	375	1834	85	2845	318	142	428	1184	4454	210
Criminal threats	53	497	216	64	168	925	131	55	3434	242	25,035
Theft from vehicle-petty	362	6	1640	235	2241	76	24	1331	17	7280	27
Shoplifting	-	14	72	41	80	48	12,353	10	7	39	9
Theft from vehicle-grand	184	m	1038	68	1825	36	8	891	9	4899	13
Forged or stolen document	4	11	∞	1265	53	99	118	57	12	61	51
Other miscellaneous crime	77	343	303	1249	211	625	1280	220	648	1000	1350
Annoying/lewd/obscene phone calls/letters	4	730	28	171	35	102	27	13	202	35	3713
Violation of court order	35	324	205	85	85	275	69	38	160	186	1446
Attempted burglary	771	10	2174	4	262	21	19	1861	m	17	14
Attempted robbery	28	749	67	11	69	3820	172	30	61	166	263
Theft from person	17	42	39	61	245	2979	66	5	125	223	50
Trespassing/loitering on private property	129	214	640	294	162	129	107	283	96	96	200

Table 4 Confusion matrix for official crime types by topics

Formal crime classificationwindowpunchdendcarefcarefcarefcarefcarefcarefcarefcarefcarefcarefcarefcarefcarefcarefcarefcarefcarefcarefcarefcarefcarefcarefcarefcarefcarefcarefcarefcarefcarefcarefcarefcarefcarefcarefcarefcarefcarefcarefcarefcarefcarefcarefcarefcarefcarefcarefcarefcarefcarefcarefcarefcarefcarefcarefcarefcarefcarefcarefcarefcarefcarefcarefcarefcarefcarefcarefcarefcarefcarefcarefcarefcarefcarefcarefcarefcarefcarefcarefcarefcarefcarefcarefcarefcarefcarefcarefcarefcarefcarefcarefcarefcarefcarefcarefcarefcarefcarefcarefcarefcarefcarefcarefcarefcarefcarefcarefcarefcarefcarefcarefcarefcarefcarefcarefcarefcarefcarefcarefcarefcarefcarefcarefcarefcarefcarefcarefcarefcarefcarefcarefcarefcarefcarefcarefcarefcarefcarefcarefcarefcaref	Table 4 continued											
Samashface'open'credit'unknown'demand'pai'funoly'park'involy'park''passeng'tine''front''info''front''none''exit''properti''diput''unlock''side'fist''pri''scount''too''foot''conceat''remov''argument''diver'''rear'struck'pry'preson''remov''srgument''diver''re'nonoxi''argument''diver'''tront''rear''struck'prof'properti''grab''select''argument''diver''re'tront''profec'too''profec'profec'profec'profec'profec'profec'profec'profec'tront''profec'too''profec'profec'profec'profec'profec'profec'profec'profec'tront''profec'profec'profec'profec'profec'profec'profec'profec'profec'profec'tront''profec'profec'profec'profec'profec'profec'profec'profec'profec'profec'tront''profec'profec'profec'profec'profec'profec'profec'profec'profec'profec'profec'profec'profec'profec'profec'profec'profec'profec'profec'profec'profec'profec'profec'profec<	Formal crime classification	'window'	ʻpunchʻ	'door'	'card'	'direct'	ʻapproachʻ	'store'	'entri'	'verbal'	'vehicl'	'kill'
		'smash'	'face'	ʻopen'	'credit'	'unknown'	'demand'	ʻpai'	ʻgain'	ʻinvolv'	'park'	'state'
side'fist'pit'acount'tool'fot'formot'formot'formot'formot'formot'formot'formot'formot'formot'formot'formot'formot'formot'formot'formot'formot'formot'formot'formot'formot'formot'formot'formot'formot'formot'formot'formot'formot'formot'formot'formot'formot'formot'formot'formot'formot'formot'formot'formot'formot'formot'formot'formot'formot'formot'formot'formot'formot'formot'formot'formot'formot'formot'formot'formot'formot'formot'formot'formot'formot'formot'formot'formot'formot'formot'formot'formot'formot'formot'formot'formot'formot'formot'formot'formot'formot'formot'formot'formot'formot'formot'formot'formot'formot'formot'formot'formot'formot'formot'formot'formot'formot'formot'formot'formot'formot'formot'formot'formot'formot'formot'formot'formot'formot'formot'formot'formot'formot'formot'formot'formot'formot'formot'formot'formot'formot'formot'formot'formot'formot'formot'formot' </td <td></td> <td>'passeng'</td> <td>'time'</td> <td>'front'</td> <td>ʻinfo'</td> <td>'fled'</td> <td>'monei'</td> <td>'exit'</td> <td>'properti'</td> <td>ʻdisput'</td> <td>'unlock'</td> <td>'threaten'</td>		'passeng'	'time'	'front'	ʻinfo'	'fled'	'monei'	'exit'	'properti'	ʻdisput'	'unlock'	'threaten'
'rear''stuck''priv'struck''priv'struck''priv'merchandis''for''push''push''feef'front''head''rear''beniv'prive''prive''prive''prive''prive''prive''prive''prive''prive''prive''prive''prive''prive''prive''prive''prive''prive''prive''prive''prive''prive''prive''prive''prive''prive''prive''prive''prive''prive''prive''prive''prive''prive''prive''prive''prive''prive''prive''prive''prive''prive''prive''prive''prive''prive''prive''prive''prive''prive''prive''prive''prive''prive''prive''prive''prive''prive''prive''prive''prive''prive''prive''prive''prive''prive''prive''prive''prive''prive''prive''prive''prive''prive''prive''prive''prive''prive''prive''prive''prive''prive''prive''prive''prive''prive''prive''prive''prive''prive''prive''prive''prive''prive''prive''prive''prive''prive''prive''prive''prive''prive''prive''prive''prive''prive''prive''prive''prive''prive''prive''prive'<		'side'	ʻfist'	ʻpri'	'account'	'tool'	'foot'	'conceal'	'remov'	'argument'	'driver'	'fear'
frontfrantinaditinpentitgrabiselectiscress/infogoinponvidriver/kickunlockvunlockpurchas'brokeinponviinponviinponviinponviinponvidriver/kickunlockvunlockpurchas'brokeinponviinponviinponviinponviinponviinponvibrokeclosetoolperson'removinponviinponviinponviinponviinponviinponviinponvibrokeclosetoolperson'removinponviinponviinponviinponviinponviinponviinponviunknownhirside'inponviinponviinponviinponviinponviinponviinponviinponviinponviunknownhirside'inponviinponviinponviinponviinponviinponviinponviinponviunknowntipside'inponviinponviinponviinponviinponviinponviinponviinponviunknowntiptiptiptiptiptiptiptiptipinponviinponviunknowntiptiptiptiptiptiptiptiptiptiptipunknowntiptiptiptiptiptiptiptiptiptiptiptiptiptiptiptiptiptiptip <td></td> <td>'rear'</td> <td>'struck'</td> <td>'pry'</td> <td>'permiss'</td> <td>'mean'</td> <td>'point'</td> <td>'merchandis'</td> <td>'forc'</td> <td>,hsud,</td> <td>'kei'</td> <td>'m'</td>		'rear'	'struck'	'pry'	'permiss'	'mean'	'point'	'merchandis'	'forc'	,hsud,	'kei'	'm'
driverkickunlockbrokebrokehandgurenterunknownagritstatch'broke'close''tool''person''remov''gun''made''grab''sreatch''unknown''nit''side''make''prov''qun''walk''made''grab''tire''unknown''nit''side''make''prov''fend''fend''fend''fend''fend''fend''fend''unknown''nit''side''make''prov''fend''fend''fend''fend''fend''fend''fend''unknown''nit''side''make''prov''fend''fend''fend''fend''fend''fend''fend''unknown''nit''ident''fend''prov''fend''fend''fend''fend''fend''fend''unknown''nit''fend''fend''prov''fend''fend''fend''fend''fend''fend''unknown''nit''ident''ident''prov''fend''prov''fend''prov''fend''fend''fend''unknown''nit''nit''nit''nit''nit''nit''nit''fend''fend''fend''fend''fend''insidentific'nit''nit''nit''nit''nit''nit''nit''nit''nit''nit''nit''insidentific'nit''nit''nit'		'front'	'head'	'rear'	ʻobtain'	'properti'	ʻgrab'	'select'	'access'	'engag'	'unknown'	'call'
broketooltoolperson'termov'timov'timov'timov'timov'timov'timov'timov'timov'timov'timov'timov'timov'timov'timov'timov'timov'timov'timov'timov'timov'timov'timov'timov'timov'timov'timov'timov'timov'timov'timov'timov'timov'timov'timov'timov'timov'timov'timov'timov'timov'timov'timov'timov'timov'timov'timov'timov'timov'timov'timov'timov'timov'timov'timov'timov'timov'timov'timov'timov'timov'timov'timov'timov'timov'timov'timov'timov'timov'timov'timov'timov'timov'timov'timov'timov'timov'timov'timov'timov'timov'timov'timov'timov'timov'timov'timov'timov'timov'timov'timov'timov'timov'timov'timov'timov'timov'timov'timov'timov'timov'timov'timov'timov'timov'timov'timov'timov'timov'timov'timov'timov'timov'timov'timovitimovitimovitimovitimovitimovitimovitimovitimovitimovitimovitimovitimovitimovitimovitimovitimovitimovi<		'driver'	'kick′	'unlock'	'purchas'	'broke'	'handgun'	'enter'	'unknown'	ʻangri'	'scratch'	ʻlife'
		'broke'	ʻclose'	'tool'	'person'	'remov'	,unɓ,	'walk'	'made'	ʻgrab'	'tire'	'told'
'remov         'nultipl'         driver'         'denv         'prop'         'nand'         'regist'         'locat'         'hand'         'drove'           T         T         T         T         T         T         T         T         T         To         To <th></th> <th>unknown'</th> <th>'hit'</th> <th>'side'</th> <th>'make'</th> <th>'pry'</th> <th>'fled'</th> <th>'attempt'</th> <th>'tool'</th> <th>'alterc'</th> <th>ʻinsid′</th> <th>ʻsafeti′</th>		unknown'	'hit'	'side'	'make'	'pry'	'fled'	'attempt'	'tool'	'alterc'	ʻinsid′	ʻsafeti′
T1T2T3T3T4T5T6T7T8T9T9T10in of restraining order $42$ $128$ $225$ $57$ $77$ $202$ $38$ $47$ $162$ $161$ $266$ lishing weapon $25$ $62$ $71$ $3$ $82$ $1249$ $49$ $10$ $761$ $266$ endangering/neglect $8$ $195$ $51$ $27$ $15$ $79$ $118$ $19$ $362$ $194$ le-stolen $6$ $4$ $43$ $12$ $156$ $31$ $31$ $19$ $362$ $194$ le-stolen $6$ $4$ $43$ $12$ $156$ $31$ $31$ $19$ $362$ $194$ le-stolen $6$ $4$ $43$ $12$ $156$ $31$ $31$ $19$ $362$ $194$ valuety on police officer $12$ $822$ $33$ $12$ $97$ $66$ $26$ $16$ $10$ $2$ $12$ $228$ $33$ $462$ $61$ $10$ $16$ $10$ $73$ $2$ $231$ $232$ $33,129$ $35,139$ $45,923$ $55,982$ $55,982$		'remov'	'multipl'	'driver'	ʻident'	'prop'	'hand'	'regist'	'locat'	'hand'	'drove'	'knife'
		T	12	13	Т4	T5	Т6	17	T8	T9	T10	T11
lishing weapon $25$ $62$ $71$ $3$ $82$ $1249$ $49$ $10$ $761$ $266$ endangering/neglect $8$ $195$ $51$ $27$ $15$ $79$ $118$ $19$ $362$ $194$ le-stolen $6$ $4$ $43$ $12$ $156$ $31$ $31$ $19$ $362$ $194$ le-stolen $6$ $4$ $43$ $12$ $156$ $31$ $31$ $19$ $322$ $111$ $zzlement-grand theft0304311816021802zzlement-grand theft0312997662616373y battery on police officer1282233129976626163732-grand theft053218334114469356325fied50313489374278756,07836,15233,72935,18945,92355,982$	Violation of restraining order	42	128	225	57	77	202	38	47	162	161	612
endangering/neglect         8         195         51         27         15         79         118         19         362         194           le-stolen         6         4         43         12         156         31         31         19         362         194           le-stolen         6         4         43         12         156         31         31         19         2         11           zzlement-grand theft         0         3         0         43         1         18         16         0         2         1802           vbattery on police officer         12         822         33         12         9         97         66         26         163         73           o-grand theft         0         5         3         228         33         411         446         9         90           fied         29         56,078         36,159         56,162         33,729         35,189         45,923         55,982	Brandishing weapon	25	62	71	ŝ	82	1249	49	10	761	266	524
ie-stolen     6     4     43     12     156     31     31     19     2     11       izzlement-grand theft     0     3     0     43     1     18     16     0     2     1802       y battery on police officer     12     822     33     12     9     97     66     26     163     73       o-grand theft     0     5     3     228     33     462     61     10     14     90       filed     29     57     28     13     411     446     9     3     56     325       filed     50,313     48,937     42,787     56,078     36,159     56,162     33,729     35,189     45,923     55,982	Child endangering/neglect	Ø	195	51	27	15	79	118	19	362	194	905
zzlement-grand theft 0 3 0 43 1 18 16 0 2 1802 y battery on police officer 12 822 33 12 9 97 66 26 163 73 0-grand theft 0 5 3 228 33 462 61 10 14 90 fired 29 57 28 13 411 446 9 3 56 325 fired 50,313 48,937 42,787 56,078 36,159 56,162 33,729 35,189 45,923 55,982	Bicycle-stolen	9	4	43	12	156	31	31	19	2	11	ŝ
y battery on police officer 12 822 33 12 9 97 66 26 163 73 5-grand theft 0 5 3 228 33 462 61 10 14 90 fired 29 57 28 13 411 446 9 3 56 325 50,313 48,937 42,787 56,078 36,159 56,162 33,729 35,189 45,923 55,982	Embezzlement-grand theft	0	m	0	43		18	16	0	2	1802	16
7-grand theft 0 5 3 228 33 462 61 10 14 90 fired 29 57 28 13 411 446 9 33 56 325 50,313 48,937 42,787 56,078 36,162 33,729 35,189 45,923 55,982	Felony battery on police officer	12	822	33	12	6	97	66	26	163	73	95
fired 29 57 28 13 411 446 9 3 56 325 50,313 48,937 42,787 56,078 36,159 56,162 33,729 35,189 45,923 55,982	Bunco-grand theft	0	S	m	228	33	462	61	10	14	06	142
50,313 48,937 42,787 56,078 36,159 56,162 33,729 35,189 45,923 55,982	Shots fired	29	57	28	13	411	446	6	ſ	56	325	51
	Total	50,313	48,937	42,787	56,078	36,159	56,162	33,729	35,189	45,923	55,982	46,582

σ
Ū
5
Ē
•=
-
2
0
ŭ
4
Ð
_
-0

itemdamadylockcheckphone'object'busitcauxsecur'casit/callunknown'busitcauxvecurforgcallunknown'pa''threw''bike'securt'forgcall'unknown''post'pist''bike'cauxbike'securt'forgcall'unknown''post'pist''bike''bike'securt'hand''sharp'seath'secur'post'pist''pist''bike''bike''bist''sharp'seath'seath''post'pist''pist''pist''pist''pist''pist''smash'seath''post'pist''pist''pist''pist''pist''pist''pist''pist''post'pist''pist''pist''pist''pist''pist''pist''pist''pist''pist''pist''pist''pist''pist''pist''pist''pist''pist''pist''pist''pist''pist''pist''pist''pist''pist''pist''pist''pist''pist''pist''pist''pist''pist''pist''pist''pist''pist''pist''pist''pist''pist''pist''pist''pist''pist''pist''pist''pist''pist''pist''pist''pist''pist''pist''pist''pist'	lable 4 continued										
busiccausicsecuriccasifycaliffairfairSelectpairturetureforgcalifhand'Selectpairturetureforgcalifunknown'Selectrinjurituretureforgcalifunknown'Concealsprairturetureforgcalifunknown'Concealsprairturetureforgcalifunknown'Concealsprairturetureforgcalifunknown'Concealsprairtureturetorgcalifunknown'ConcealsprairturetorgcaliftureseasyConcealyashtreetorgtorgtorgtorgConcealturetreeturetorgtorgtorgConcealturetureturetorgtorgtorgConcealtureturetureturetorgtorgConcealtureturetureturetorgtorgConcealtureturetureturetorgtorgConcealtureturetureturetorgtorgConcealtureturetureturetorgtorgConcealtureturetureturetorgtorgConcealtureturetureturetorgtorgConcealture </th <th>Formal crime classification</th> <th>'item'</th> <th>'damag'</th> <th>'lock'</th> <th>'check'</th> <th>'phone'</th> <th>'object'</th> <th>'left'</th> <th>'properti'</th> <th>'resid'</th> <th>Total</th>	Formal crime classification	'item'	'damag'	'lock'	'check'	'phone'	'object'	'left'	'properti'	'resid'	Total
Selectpaircurtforgcall'unknown'pairthrewbikeaccount'hand'sharp'pairthrewbike'bixeunt'hand'sharp'concealspairbiyrd'bisyrd'bank'order'starp'dentertrijuni'tool'monel'violat'threek'starp'dentertrijuni'tool'monel'violat'threek'starp'dentertrijuni'tool'monel'toole'starp'type'dentertool'monel'tool'monel'type'type'dentertooltool'monel'toole'type'type'denter10tooltool'tool'tool'type'findtooltooltool'tool'tool'tool'tool'findtooltooltooltool'tool'tool'tool'findtooltooltool'tool'tool'tool'tool'findtooltooltool'tool'tool'tool'tool'findtooltooltooltool'tool'tool'tool'tool'findtooltooltooltool'tool'tool'tool'tool'findtooltooltooltool'tool'tool'tool'tool'findtooltooltooltooltooltooltool		ʻbusi'	'caus'	'secur'	ʻcash'	'cell'	'hard'	,burs'	'locat'	'ransack'	
pairthrewblicaccounthandsharyconcealsparibitycibankorderstaryconcealsparibitycibankorderscatchdocarwallparkbusiasksmathdocarwallparkbusiasksmathdocarwallparkbusiasksmathdocarwallparkbusiasksmathdocarvibibigaragdeposittrextwindshieldfrom vehicle123713714715717747from vehicle1239243737313746717from vehicle1239243714715716717from vehicle1239243714715716717from vehicle1239243714715716717from vehicle1239243714715716717from vehicle1239243714715716717from vehicle1239243714715716717from vehicle1231716715716717716from vehicle1231716715716717716from vehicle236243716716717716from vehicle231716716716717716from vehicle321716716716		'select'	'paint'	'cuť	'forg'	'call'	'unknown'	'return'	'remov'	'enter'	
concalsparibicyclbicyclbankorderscatchenter'njuri''tool''nonei''violat''smash'locat'wall''park'pusi''ask''smash'purchasikick''return'order'grab'type'bag'visibi''garag''deposit''text''windshield'forvisibi''fill'113113113114113forvisibi''fill'113114115117114for113113114115116117for235243243243243244244for113114115116117244for2352443733211099108fit135244336236244244244fit1361316132412555fit136033813281328103577fit1463311326347247543fit1563381328133577744fit1563381328133577744fit15733813211099108577fit1666433377233247543fit1666133135247543fit1666133316246		ʻpai'	'threw'	'bike'	'account'	'hand'	ʻsharp'	'miss'	'enter'	'rear'	
enterinjuritoolmoneiviolatbrasklocat'wallpankbusiasksmashlocat'wallpankbusiasksmashpurchaskickreturn'ordergrabtypebagvisibl'grangdeposit'rest'windshield'chanriserest'miss'grabtypechanriserest'miss'rest'windshield'chanriserest'miss'rest'miss'rest'finriserest'miss'rest'mindshield'riseriserest'miss'rest'mindshield'finriseriserest'rest'rest'mindshield'finriseriserest'riserest'rest'mindshield'finriseriseriserest'rest'rest'rest'finriseriseriserest'rest'rest'rest'finriseriseriserest'rest'rest'rest'finriseriseriseriserest'rest'rest'finriseriseriseriserest'rest'rest'finriseriseriseriserest'rest'rest'finriseriseriserest'rest'rest'rest'finriserise <td< td=""><td></td><td>'conceal'</td><td>'sprai'</td><td>'bicycl'</td><td>'bank'</td><td>'order'</td><td>'scratch'</td><td>'wallet'</td><td>'fled'</td><td>'window'</td><td></td></td<>		'conceal'	'sprai'	'bicycl'	'bank'	'order'	'scratch'	'wallet'	'fled'	'window'	
locatwalfparkuusi'asksmash'purchas'Kickreturn'order'grab''type''pargvisibi'garag'deposit''text''windshield''pargscratchmiss'attempt''messag''fed''phot233243243243714113fin113114115116117fin205024644823082317547fin41170332312534914102heft41311705384151099108fin41311705371251233577fin6694832774512593577fin1666144377318211099108fin1666144377318211099108fin1666144377318211099108fin1666144377318211099108fin16661443773125357347fin16661443773126125357fin1666144377259357342fin1666144377259357343fin1666144377259357343fin16661443772592657fin166614<		'enter'	ʻinjuri′	'tool'	'monei'	'violat'	'break'	ʻinsid′	'unknown'	'bedroom'	
Purchas         Yack         return         Order         grady         Yape'           bag         visibly         garag         deposit         'text         'windshield'           'shelf         Schelf         'stempt         'messag         'text         'windshield'           fab         'tip         'tip         'tip         'tip         'tip         'tip<'           fib         T13         T13         T13         T13         'tip         'tip<'           fib         T13         T13         T14         T15         T16         T17           fib         T13         T14         T15         T16         T17         'tip<'           fib         233         243         737         81         173         174         173           fit         413         170         538         415         1099         108         173           fit         669         483         277         451         253         537           fit         116         173         451         125         532         537           fit         116         273         253         125         532         532		'locat'	'wall'	'park'	ʻbusi'	'ask'	'smash'	'discov'	'unlock'	'poe'	
bag         Visibly         garag         deposit         text         Windshield           fhelf         Strattch         misso         attempt         free         messo         flee           fhelf         Strattch         misso         attempt         messo         flee         messo         flee           from vehicle         1239         243         7372         81         71         7547         7547           from vehicle         1239         243         7373         81         77         7547         7547           from vehicle         173         733         81         713         7547         7547           from vehicle         2050         246         445         381         179         7547           from vehicle         538         415         733         821         1704         102           from vehicle         531         170         373         821         174         102           from vehicle         5         77         451         733         821         174         1332           from vehicle         1669         433         277         451         273         547         5423		'purchas'	'kick′	'return'	'order'	ʻgrab'	'type'	'unattend'	'poe'	'screen'	
Shelf         Scatch         miss         attempt         messag         fle           112         113         113         114         115         116         117           form vehicle         1239         243         2872         81         371         7547           form vehicle         1239         243         282         81         371         7547           form vehicle         1239         243         373         815         176         754           form vehicle         131         170         373         823         87         179         1704           form vehicle         133         170         5328         431         1059         517           form vehicle         146         170         373         1821         1099         108           form vehicle         3136         144         377         451         526         547           form vehicle         3136         1456         33         327         4514         102           form vehicle         3136         1456         53         347         547         543           form vehicle-genuc         3136         136         547		'bag'	'visibl'	ʻgaragʻ	'deposit'	'text'	'windshield'	'observ'	ʻbusi′	'insid'	
T13         T13         T14         T15         T17           from vehicle         1239         243         243         282         81         371         7547         7547           fr         22050         2446         482         308         251         7704           heft         2318         170         5378         1258         4914         102           heft         669         483         277         451         2593         577           heft         598         43         577         451         2593         577           heft         321         12595         788         87         149         102           heft         321         12595         788         87         149         532         543           heft         321         12565         788         87         149         55         543           heft         331         12565         788         87         149         55         543           hreeacy		'shelf'	'scratch'	'miss'	'attempt'	'messag'	'fled'	'qohs'	'ent'	'exit'	
from vehicle1239243787281371 $7547$ from vehicle205024644823082511704 $2050$ 24644823082511704 $241$ 5384415103959517heft $4131$ 170537812584914102heft59843950508712515eft1666144377318211099108 $669$ 4832774512593577 $n$ (\$400 and over)32112595788871496852 $n$ (\$400 and over)32112595788871496852 $n$ (\$400 and over)32112595788871496852 $n$ (\$400 and over)3131868132475433 $n$ (\$400 and over)3133136445341571332 $n$ (\$400 and over)3133136445341571332 $n$ (\$400 and over)330831811868332475433 $n$ (\$400 and over)31253774513332577 $n$ (\$400 and over)312534059704614355 $n$ (\$400 and over)31253773452475433 $n$ (\$400 and over)31253773454545 $n$ (\$400 and over)31253405		T12	T13	T14	T15	T16	T17	T18	T19	T20	
2050         246         4482         308         251         1704           ft         4131         170         5334         415         103         959         517           heft         241         5334         415         103         959         517           heft         4131         170         5378         1251         5           eft         598         43         577         451         2593         577           n (5400 and over)         321         12595         788         87         149         6852           n (6540 and over)         321         12595         788         87         149         6852           n (6540 and over)         321         12595         788         87         149         6852           n (6540 and over)         313         3136         445         34         157         1332           n (6540 and over)         313         3136         445         34         157         1332           n (6540 and over)         313         3136         445         34         157         1332           n (654 and yweapon         313         3136         447         53         <	Burglary from vehicle	1239	243	7872	81	371	7547	594	8138	73	89,552
21         538         415         103         959         517           eft         4131         170         5378         1258         4914         102           theft         598         43         773         1821         1099         187         102           vint         669         483         277         451         2593         577           sm (\$400 and over)         321         12595         788         87         149         6852           sm (\$400 and over)         321         12595         788         87         149         6852           sm (basady weapon         91         3136         445         34         157         1332           sm (less than \$400)         300         8318         1186         83         247         5423           sm (less than \$400)         300         8318         1186         83         247         5423           sm (less than \$400)         300         8318         1186         83         247         5423           sm (less than \$400)         300         312         45         5423         5423           sm vehicle-petty         375         64         70	Burglary	2050	246	4482	308	251	1704	584	16,463	16,705	83,025
4131170537812584914102598439505087125155984337731821109910816661443773182110991086694832774512593577old over)32112595788871496852than 5400)30083181186832475423than 5400)30083181186832475423cle-petty3756218268582475423cle-petty376694785027891dowment31251186832475423cle-grand31253452289677document151479099260cous crine12537737672134545document155621259211025document155621259211025document155621259211025dost371112741410213dost4979456430485dost371112741410213dost497926212324dost1112741410213 <t< td=""><td>Battery</td><td>241</td><td>5384</td><td>415</td><td>103</td><td>959</td><td>517</td><td>2196</td><td>717</td><td>1276</td><td>79,207</td></t<>	Battery	241	5384	415	103	959	517	2196	717	1276	79,207
598         43         950         5087         1251         5           1666         144         3773         1821         1099         108           669         483         277         451         2593         577           and over)         321         12,595         788         87         149         6852           didy weapon         91         3136         445         34         157         1332           than \$400)         300         8318         1186         83         247         5423           than \$400)         300         8318         1186         83         247         5423           cla-petty         376         69         478         50         278         91           didy weapon         312         53         452         28         96         77           de-grand         312         45         72         999         26         0           document         151         4         7         9099         26         0           document         151         4         7         9099         26         0           obscene phone calls/letters         19 <td>Petty theft</td> <td>4131</td> <td>170</td> <td>5378</td> <td>1258</td> <td>4914</td> <td>102</td> <td>10,521</td> <td>14737</td> <td>2259</td> <td>67,403</td>	Petty theft	4131	170	5378	1258	4914	102	10,521	14737	2259	67,403
1666         144         3773         1821         1099         108           0 and over)         669         483         277         451         2593         577           1 and over)         321         12595         788         87         149         6852           1 and over)         321         12595         788         87         149         6852           1 and veron         91         3136         445         34         157         1332           1 and veron         91         3136         445         34         157         1332           1 and veron         91         3136         445         34         157         1332           1 and veron         310         8318         1186         83         247         5423           1 and veron         376         69         478         50         277         5423           1 document         151         4         7         9099         26         0           1 document         151         4         7         9099         26         0           1 document         151         4         7         9099         26         0 </td <td>Identity theft</td> <td>598</td> <td>43</td> <td>950</td> <td>5087</td> <td>1251</td> <td>5</td> <td>554</td> <td>103</td> <td>104</td> <td>57,398</td>	Identity theft	598	43	950	5087	1251	5	554	103	104	57,398
669         483         277         451         2593         577           Jand over)         321         12595         788         87         149         6852           ddy weapon         91         3136         445         34         157         1332           than \$400)         300         8318         1186         83         247         5423           than \$400)         300         8318         1186         83         247         5423           cle-petty         376         69         478         50         278         91           de-petty         376         69         478         50         278         91           de-grand         312         53         452         28         96         77           document         151         4         7         9099         26         0           obscene phone calls/letters         19         301         12         345         45           obscene phone calls/letters         19         37         376         721         345         45           obscene phone calls/letters         19         37         112         25         1102         5	Grand theft	1666	144	3773	1821	1099	108	5581	13289	3081	44,697
) and over)     321     12595     788     87     149     6852       doly weapon     91     3136     445     34     157     1332       than \$400)     300     8318     1186     83     247     5423       than \$400)     300     8318     1186     83     247     5423       than \$400)     300     8318     1186     83     247     5423       cle-petty     376     69     478     50     278     91       cle-petty     376     69     478     50     278     91       cle-petty     312     53     452     28     96     77       cle-grand     312     53     452     28     96     77       oldcrument     151     4     7     9099     26     0       oldcrument     151     4     7     9099     26     0       obscene phone calls/letters     19     301     12     345     45       obscene phone calls/letters     19     301     12     345     45       obscene phone calls/letters     19     301     12     345     45       obscene phone calls/letters     19     26     21	Robbery	699	483	277	451	2593	577	1407	2718	435	44,358
adfy weapon $91$ $3136$ $445$ $34$ $157$ $1332$ than \$400) $300$ $8318$ $1186$ $83$ $247$ $5423$ than \$400) $300$ $8318$ $1186$ $83$ $247$ $5423$ de-petty $376$ $69$ $478$ $50$ $278$ $91$ $24-petty$ $376$ $69$ $478$ $50$ $278$ $91$ $312$ $376$ $69$ $478$ $50$ $278$ $91$ $312$ $53$ $452$ $28$ $96$ $77$ $1$ document $151$ $4$ $7$ $9099$ $26$ $0$ $1$ document $151$ $27$ $376$ $721$ $345$ $45$ $1$ document $112$ $377$ $376$ $721$ $345$ $45$ $1$ document $111$ $274$ $14$ $10$ $213$ $1$ document $37$ $317$ $377$ $304$ $85$ $1$ document $37$ $111$ $274$ $14$ $10$ $213$ $1$ document $37$ $321$ $321$ $321$ $9$ $1$	Vandalism (\$400 and over)	321	12,595	788	87	149	6852	444	998	927	43,171
than \$400)       300       8318       1186       83       247       5423         than \$400)       62       182       68       58       1234       53         de-petty       376       69       478       50       278       91         de-petty       376       69       478       50       278       91         de-grand       312       53       452       28       96       77         de-grand       312       53       452       28       96       77         de-grand       312       53       452       28       96       77         document       151       4       7       9099       26       0         document       151       4       7       9099       26       0         document       151       4       7       9099       26       0         document       151       37       376       721       345       45         obscene phone calls/letters       19       301       12       392       1102       5         dot       37       111       274       14       10       213       5	Assault with deadly weapon	91	3136	445	34	157	1332	1088	469	883	42,679
62         182         68         58         1234         53           cle-petty         376         69         478         50         278         91           3405         9         70         46         143         5           cle-grand         312         53         452         28         96         77           document         151         4         7         9099         26         0           obscene phone calls/letters         19         301         12         39         3212         4           obscene phone calls/letters         19         301         12         39         3212         4           obscene phone calls/letters         19         301         12         39         3212         4           other         15         56         21         2592         1102         5           dary         37         111         274         14         10         213           dery         45         22         43         37         1102         5           ontorety         19         22         43         37         1131         9           ontorety <t< td=""><td>Vandalism (less than \$400)</td><td>300</td><td>8318</td><td>1186</td><td>83</td><td>247</td><td>5423</td><td>486</td><td>820</td><td>1103</td><td>36,375</td></t<>	Vandalism (less than \$400)	300	8318	1186	83	247	5423	486	820	1103	36,375
376     69     478     50     278     91       3405     9     70     46     143     5       312     53     452     28     96     77       151     4     7     9099     26     0       151     4     7     9099     26     0       151     4     7     9099     26     0       155     377     376     721     345     45       15     56     21     2592     1102     5       37     111     274     14     10     213       49     79     45     64     304     85       45     22     43     37     1181     9       10     32     10     1007     875     10	Criminal threats	62	182	68	58	1234	53	223	61	595	33,356
3405       9       70       46       143       5         312       53       452       28       96       77         151       4       7       9099       26       0         151       4       7       9099       26       0         151       4       7       9099       26       0         155       377       376       721       345       45         15       56       21       2592       1102       5         37       111       274       14       10       213         49       79       45       64       304       85         45       22       43       37       1181       9         119       92       332       76       23       17         10       37       10       1007       875       10	Theft from vehicle-petty	376	69	478	50	278	91	787	4980	70	20,421
312     53     452     28     96     77       151     4     7     9099     26     0       151     4     7     9099     26     0       125     377     376     721     345     45       125     377     376     721     345     45       15     56     21     239     3212     4       37     111     274     14     10     213       49     79     45     64     304     85       119     92     332     76     23     17       10     32     10     1007     875     10	Shoplifting	3405	6	70	46	143	5	227	1103	9	17,685
151     4     7     9099     26     0       125     377     376     721     345     45       iers     19     301     12     39     3212     4       15     56     21     2592     1102     5       377     111     274     14     10     213       49     79     45     64     304     85       119     92     332     76     23     17       10     32     10     1007     875     10	Theft from vehicle-grand	312	53	452	28	96	77	501	3625	58	14,173
125       377       376       721       345       45         ters       19       301       12       39       3212       4         15       56       21       2592       1102       5         37       111       274       14       10       213         49       79       45       64       304       85         45       22       43       37       1181       9         10       32       10       1007       875       10	Forged or stolen document	151	4	7	6606	26	0	45	65	32	11,135
ers       19       301       12       39       3212       4         15       56       21       2592       1102       5         37       111       274       14       10       213         49       79       45       64       304       85         45       22       43       37       1181       9         10       32       10       1007       875       10	Other miscellaneous crime	125	377	376	721	345	45	393	347	487	10,522
15         56         21         2592         1102         5           37         111         274         14         10         213           49         79         45         64         304         85           45         22         43         37         1181         9           119         92         332         76         23         17           10         32         10         1007         875         10	Annoying/lewd/obscene phone calls/letters	19	301	12	39	3212	4	107	14	147	8915
37         111         274         14         10         213           49         79         45         64         304         85           45         22         43         37         1181         9           119         92         332         76         23         17           10         32         10         1007         875         10	Violation of court order	15	56	21	2592	1102	5	288	225	1165	8377
49         79         45         64         304         85           45         22         43         37         1181         9           119         92         332         76         23         17           10         32         10         1007         875         10	Attempted burglary	37	111	274	14	10	213	33	250	945	7043
45         22         43         37         1181         9           119         92         332         76         23         17           10         32         10         1007         875         10	Attempted robbery	49	79	45	64	304	85	243	206	26	6537
119 92 332 76 23 17 10 32 10 1007 875 10	Theft from person	45	22	43	37	1181	6	762	548	28	6527
10 32 10 1007 875 10	Trespassing/loitering on private property	119	92	332	76	23	17	417	1558	975	5959
	Violation of restraining order	10	32	10	1007	875	10	111	164	1268	5238

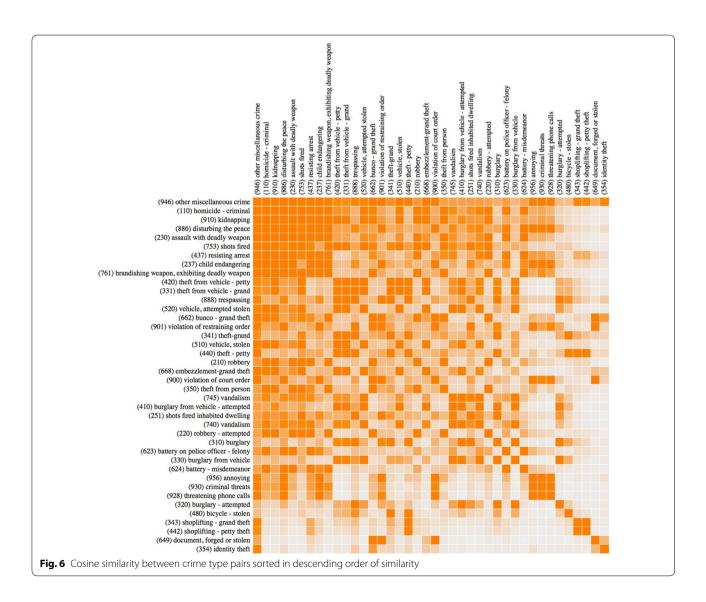
Formal crime classification	ʻitem'	'damag'	'lock'	'check'	'phone'	'object'	'left'	'properti'	'resid'	Total
	'busi'	'caus'	'secur'	ʻcash'	'cell'	'hard'	'purs'	'locat'	'ransack'	
	'select'	'paint'	'cuť	'forg'	'call'	'unknown'	'return'	'remov'	'enter'	
	ʻpai'	'threw'	'bike'	'account'	'hand'	'sharp'	'miss'	'enter'	'rear'	
	'conceal'	'sprai'	'bicycl'	'bank'	'order'	'scratch'	'wallet'	'fled'	'window'	
	'enter'	ʻinjuri′	'tool'	'monei'	'violat'	'break'	ʻinsid'	'unknown'	'bedroom'	
	'locat'	'wall'	'park'	ʻbusi′	'ask'	'smash'	'discov'	'unlock'	'poe'	
	'purchas'	'kick'	'return'	'order'	ʻgrab'	'type'	'unattend'	'poe'	'screen'	
	'bag'	'visibl'	ʻgaragʻ	'deposit'	'text'	'windshield'	'observ'	ʻbusi'	'insid'	
	'shelf'	'scratch'	'miss'	'attempt'	'messag'	'fled'	'dohs'	'ent'	'exit'	
	T12	T13	T14	T15	T16	T17	T18	T19	Т20	
Brandishing weapon	8	38	31	3	21	19	70	37	115	3444
Child endangering/neglect	10	264	19	49	21	10	413	76	402	3237
Bicycle-stolen	c	ŝ	1365	<del>,</del>	<del>, -</del>	00	151	401	58	2309
Embezzlement-grand theft	0	-	0	10	31	0	279	-	<del>,</del>	2224
Felony battery on police officer	ſ	381	9	30	00	10	137	19	5	2007
Bunco-grand theft	19	9	7	575	123	0	33	64	44	1919
Shots fired	c	91	9	5	0	7	44	117	75	1776
Total	17,012	34,995	30,147	25,571	22,355	25416	30,630	74,287	35441	

vandalism over \$400 and burglary, respectively. Topic 1 thus reveals connections among three different crime types. Such is the case for each topic. For example, 14.3% (8041) of Topic 6 events are aggravated assaults, though robbery is the single most common crime type attributed to this topic (41.15% or 23,112 events). Battery (9.17% or 5147 events), attempted robbery (6.8% or 3820 events) and theft from person (5.3% or 2979 events) are all also heavily represented within Topic 6.

Overall, the confusion matrix gives the sense that crimes may be related to one another in subtle ways and that these subtle connections can be discovered in the narrative descriptions of those events. A more formal way to consider such connections is to measure the similarities in their topic mixtures. The premise is that two crime types are more similar to one another if their distribution of events over topics is similar. For example, burglary from vehicle and petty vandalism show similar relative frequencies of events within Topic 3 (7.3 and 5.0%, respectively), Topic 5 (5.0 and 7.8%) and Topic 10 (10.9 and 12.2%) (Table 4). This gives the impression that burglary from vehicle and petty vandalism are closely related to one another.

# Distances between crime types and crime topic clustering

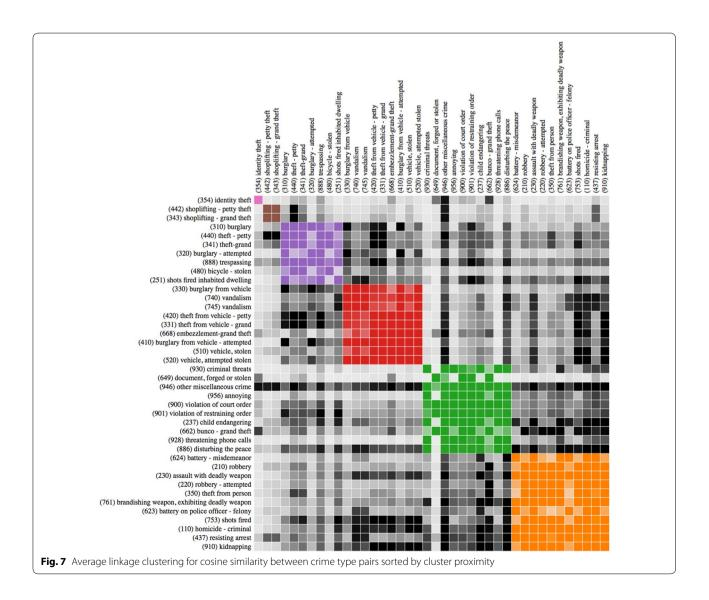
To develop a more quantitative understanding of the relationships among formally recognized crime types we turn to the cosine similarity metric (Steinbach et al. 2000). Figure 6 shows the cosine similarity between formally recognized crime types as a matrix plot where the gray-scale coloring reflects the magnitude of similarity. The matrix is sorted in descending order of similarity. The darkest matrix entries are along the diagonal, reflecting the obvious point that any one crime type is most



similar to itself in the distribution of events across topics. More revealing is the ordering of crime types in terms of how far their similarities extend. For example, the rank 1 crime type, 'other miscellaneous crimes,' has a topic distribution that is broadly similar to the topic distributions for every other crime type (Fig. 6). The classification 'other miscellaneous crime' is a grab-bag for events that do not fit well into other categorizations. It is reasonable to expect that such crimes will occur randomly with respect to setting and context and therefore share similarities with a wide array of other crime types. What is astonishing is that this broad pattern of connections is picked up in the comparison of topic profiles.

More surprising perhaps are the widespread connections shared by shots fired (rank 2) and aggravated assault (assault with a deadly weapon) (rank 3) with other crimes. Guns appear to mix contextually with many other formally recognized crime types. By contrast, robbery and attempted robbery show a more limited set of connections. Both of these latter crime types display particularly weak connections to burglary and vandalism. Identity theft appears to be largely isolated in its topic structure from other crimes (rank 20).

Figure 7 goes one step further to identify statistical clusters, or communities within similarity scores using average linkage clustering (Legendre and Legendre 2012). We focus on a six cluster solution using this method. Consistent with Fig. 6, identity theft is clustered only with itself (pink). This is also the case for shoplifting (brown). The first major cluster (purple) includes burglary, petty and grand theft, attempted burglary, trespassing, bike theft, and shots fired at an inhabited dwelling. The second cluster (red) includes burglary from vehicle, petty and serious vandalism, petty and grand theft from



vehicle, embezzlement, and vehicle stolen. The third cluster (green) includes criminal threats, forged documents, other miscellaneous crimes, annoying behavior, violation of a court or restraining order, child endangering, bunco and disturbing the peace. The final and largest cluster (orange) incudes violent crimes such as battery, robbery, aggravated assault (assault with a deadly weapon), attempted robbery, theft from person, brandishing a weapon, battery on a police officer, shots fired, homicide, resisting arrest and kidnapping.

# **Discussion and conclusions**

The application of formal crime classifications to criminal events necessarily entails a massive loss of information. We turn to short narrative text descriptions accompanying crime records to explore whether information about the complex behaviors and situations surrounding crime can be automatically learned and whether such information provides insights into the structural relationships between different formally recognized crime types.

We use a foundational machine learning method known as non-negative matrix factorization (NMF) to detect crime topics, statistical collections of words reflecting latent structural relationships among crime events. Crime topics are potentially useful for not only identifying ecologically more relevant crime types, where the behavioral situation is the focal unit of analysis, but also quantifying the ecological relationships between crime types.

Our analyses provide unique findings on both fronts. Hierarchical NMF is able to discover a major divide between property and violent crime, but below this first level the differences between crime topics hinge on quite subtle distinctions. For example, six of eight final topics within the branch linked to property crime involve crimes targeting vehicles or the property therein (see Fig. 2). Whether entry is gained via destructive means, or non-destructive attack of unsecured cars seems to play a key role in distinguishing between crimes. Such subtleties are also seen in the topics learned from arbitrary subsets of crimes. For example, among those crimes formally classified as aggravated assault and homicide shows a clear distinction between topics associated with knife/ sharp weapon and gun violence (see Figs. 3, 4, 5). A distinction is also seen between violence targeting the body and that targeting the face or head. Few would consider knife and gun violence equivalent in a behavioral sense. That this distinction is discovered and given context is encouraging.

Individual crime types are found distributed across different topics, suggesting subtle variations in behaviors and situations underlying those crimes. Such variation also implies connections between different formally recognized crime types. Specifically, two events might be labeled as different crime types, but arise from very similar behavioral and situational conditions and therefore be far more alike than their formal labels might suggest. Clustering of crimes by their topic similarity shows that this is the case. As presented in Fig. 7, some crime types stand out as isolated from all other types (e.g., identity theft, shoplifting). Other crime types cluster more closely together. For example, the formal designation 'shots fired' does connect more closely with other violent crime types such as assault, battery and robbery, even though 'shots fired' is found widely associated with many other crimes as well. Burglary from vehicle clusters more closely with vandalism and embezzlement than it does with residential or commercial burglary.

The similarity clusters confirm some aspects of intuition. Violent crimes are naturally grouped together. Burglary and theft are grouped together. Burglary from vehicle, car theft and vandalism are grouped together. Less intuitive perhaps is the group that combines criminal disturbance with 'confidence' crimes such as forged documents and bunco.

#### Implications

We can think of the clusters identified in Fig. 7 as ecological groups that are close to one another in the behaviors and situations that drive the occurrence of those crimes. This observation has potential implications for understanding causal processes as well as designing avenues for crime prevention. It is possible that crimes that are closer together in terms of their topic structure share common causes, while those that occupy different clusters are separated along causal lines. For example, it is intriguing that burglary occupies a separate cluster (i.e., is topically more distant) from burglary from vehicle (Fig. 7). Clearly the differences between targets (i.e., residence vs vehicle) plays a key role here, but other behavioral and situational differences might also prove significant. For example, the tools and methods for gaining entry to each type of target are quite different, and words associated with such tools-of-the-trade and stand out for their discriminative value (see Fig. 2). Other hidden structures might also tie crimes together. The grouping of burglary with theft suggests a focus on loss of property, while the grouping of burglary from vehicle with vandalism suggests a focus on property destruction. It is also possible that degrees of professionalism or skill are part of the structural mapping. Vandalism is reasonably considered a crime requiring a bare minimum of skill and therefore presents very few barriers to entry. Burglary from vehicle requires perhaps only a small increase in skill above this baseline. Theft and burglary, by contrast, may require a minimum degree of expertise and planning (Wright et al. 1995),

though it would be a stretch to describe these as high-skill activities.

Several distinctions also stand out with respect to violent crimes. Notably, several crimes that might be thought of as threatening violence do not actually cluster directly with violent crime. For example, criminal threats, violations of court and restraining orders, and threatening phone calls all occupy a cluster along with the catchall 'other crime'. Conversely, theft from person (i.e., theft without threat of force) clusters with violent crimes, though in a technical sense it is considered a non-violent crime. Robbery is a small step away from theft from person and one wonders whether routine activities that facilitate the less serious crime naturally lead to the more serious one.

The clustering shown in Fig. 7 may also imply something about the ability to generalize crime prevention strategies across crime types. It may be the case that crimes that cluster together in topical space may be successfully targeted with a common set of crime prevention measures. The original premise behind 'broken windows policing' was that efforts targeting misdemeanor crimes impacted the likelihood of felony crime because the same people were involved (Wilson and Kelling 1982). It is also possible that policing efforts targeting certain misdemeanor crime types may have an outsized impact on certain felony crime types because they share similar behavioral and situational foundations, whether or not the same people are involved. Figure 7 suggests, for example, that targeting the conditions that support theft from person might impact robberies. Efforts targeting vandalism might impact burglary from vehicle. In general, we hypothesize that the diffusion of crime prevention benefits across crime types should first occur within crime type clusters and only then extend to other crime clusters.

#### Limitations

There are several limitations to the present study. The first concerns unique constraints on text-based narratives associated with crime event records. These narratives are unlikely to be completely free to vary in a manner similar to other unstructured text systems. Tweets are constrained in terms of the total number of characters allowed. Beyond this physical size constraint, however, there is literally no limit to what can be expressed topically in a Tweet. Additional topical constraints are surely at play in the composition of narrative statements about crime events. For example, the total diversity of crime present in an environment likely has some upper limit (Brantingham 2016). Thus, narratives describing such crimes may also have some topical upper limit. In addition, we should recognize that the narrative text examined here has a unique bureaucratic function. Text-based narratives are presumably aimed at providing justification for the classification of the crime itself. As alluded to above, this likely means that there is a preferred vocabulary that has evolved to provide minimally sufficient justification. Thus we can imagine that there has been a co-evolution of narrative terms and formal crime types that impacts how topics are ultimately resolved. The near complete separation of property from violent crimes in topic space may provide evidence that such is the case.

A second limitation surrounds our ground truth data. We assumed that the official crime type labels applied to crime events are accurate. However, crime type labels may harbor both intentional and unintentional errors (Gove et al. 1985; Maltz and Targonski 2002; Nolan et al. 2011). The application of a crime type label is to some extent a discretionary process and therefore the process is open to manipulation. Additionally, benign classification errors both at the time of report taking and data entry are certainly present. If such mislabeling is not accompanied by parallel changes in the event narrative text, then there are sure to be misalignments between official crime types and discovered crime topics. What would be needed is a ground truth crime database curated by hand to ensure that mislabeling of official crime types is kept to a minimum. Curation by hand is not practical in the present case with  $\sim 1$  million crime records.

The challenge of mislabeling suggests a possible extension of the work presented here. It is conceivable that a pre-trained crime topic model could be used as an autonomous "cross-check" on the quality of official crime type labels. We envision a process whereby a new crime event, consisting of an official crime type label and accompanying narrative text, is fed through the pre-trained topic model. The event is assigned to its most probable topic based on the words occurring in the accompanying narrative text. If there is a mismatch between the officially assigned crime type and the one determined through crime topic assignment, then an alarm might be set for additional review.

More ambitious is the idea that a ground-truth topic model could be used for fully autonomous classification. Here a new event consisting only of narrative text would be evaluated with an official crime type assigned based on the most probable classification from the topic model. No human intervention would be needed. Exploratory work on this process shows, however, that the narrative texts accompanying crime events in our data sample provides too little information for autonomous classification to be accurate at the scale of individual crime types. Police will almost always have more complete information at the time of assigning official crime type labels. While text-based topic models exploit novel information in a novel way, we must conclude for the moment that the crime topic model presented here is insufficient for fully autonomous classification, especially given the legal demands that would be placed on assigned crime types.

A slightly less ambitious use of fully autonomous classification might be as a tool for identifying new or emerging crime types. Conceptually, as the tools, targets and situations facilitating crime change over time, the events themselves might also begin to change. Such changes may be very subtle and difficult to detect at the scale of individual events. They might be better resolved in topic models based on the larger corpus of events. The appearance of new crime topics might signal a need for new policing efforts or a reconsideration of crime classifications to deal with the emerging crime problem. More work is needed to discern whether there is evolution in crime topic structure over time.

Nevertheless, the analyses presented here suggest that larger scale crime classes can be learned automatically from unstructured text descriptions of those crimes. Individual crimes existing as mixtures of different crime topics and, simultaneously, individual crime topics being distributed across nominally different crime types. Reiterating the conceptual connection with traditional topic modeling methods, the situation with crime parallels the idea that a single Tweet may draw on a mixture of different topics, while a single topic may be distributed across many quite distinctive Tweets. Our view is that latent 'crime topics' capture features of the behaviors and situations underlying crimes that are often impractical to observe and almost completely lost when adopting formal crime classifications. Crime topics also hold potential for greater understanding of the situational causes of crime less constrained by the byproducts of formal crime type classifications. Extending causal inferences using crime topics will be the subject of future work.

#### Authors' contributions

DK, PJB and ALB conceived of, researched and wrote the paper. All authors read and approved the final manuscript.

#### Author details

<sup>1</sup> Department of Mathematics, University of California Los Angeles, 520 Portola Plaza, Los Angeles, CA 90095-1555, USA. <sup>2</sup> Department of Anthropology, University of California Los Angeles, 341 Haines Hall, Los Angeles, CA 90095-1553, USA.

#### Acknowledgements

The authors thank the Los Angeles Police Department for providing data to support this research project. This work was supported in part by the US National Science Foundation (NSF ATD: 1737770 and NSF DMS 1417674) and the US Department of Defense.

#### **Competing interests**

The authors declare that they have no competing interests.

#### Availability of data and materials

Data requests for research purposes may be made in writing to the Los Angeles Police Department.

#### **Consent for publication**

Not applicable.

#### Ethics approval and consent to participate

Not applicable.

#### Funding

US National Science Foundation Grants DMS-1737770 and DMS-1417674 and the US Department of Defense.

#### **Publisher's Note**

Springer Nature remains neutral with regard to jurisdictional claims in published maps and institutional affiliations.

# Received: 3 October 2017 Accepted: 15 December 2017 Published online: 27 December 2017

#### References

- Ambade, V. N., & Godbole, H. V. (2006). Comparison of wound patterns in homicide by sharp and blunt force. *Forensic Science International*, 156(2–3), 166–170.
- Arora, S., Ge, R., Halpern, Y., Mimno, D., Moitra, A., Sontag, D., Wu, Y., & Zhu, M. (2013). A practical algorithm for topic modeling with provable guarantees. In ICML, (2).
- Blei, D. M. (2012). Probabilistic topic models. Communications of the ACM, 55(4), 77–84.
- Blei, D. M., Ng, A. Y., & Jordan, M. I. (2003). Latent dirichlet allocation. Journal of Machine Learning Research, 3, 993–1022.
- Brantingham, P. J. (2016). Crime diversity. Criminology, 54, 553–586.
- Brantingham, P. L., & Brantingham, P. J. (1993). Nodes, paths and edges: Considerations on the complexity of crime and the physical environment. *Journal of Environmental Psychology*, 13, 3–28.
- Brennan, T. (1987). Classification: An overview of selected methodological issues. *Crime and Justice*, *9*, 201–248.
- Casey, A. J., & Niblett, A. (2015). *The death of rules and standards*. Available at SSRN 2693826.
- Chen, Y., Wang, L., & Dong, M. (2010). Non-negative matrix factorization for semisupervised heterogeneous data coclustering. *IEEE Transactions on Knowledge and Data Engineering*, *22*(10), 1459–1474.
- Cichocki, A., Zdunek, R., Phan, A. H., & Amari, S. I. (2009). Nonnegative matrix and tensor factorizations: Applications to exploratory multi-way data analysis and blind source separation. Chichester: Wiley.
- Cook, P. J., Rivera-Aguirre, A. E., Cerdá, M., & Wintemute, G. (2017). Constant lethality of gunshot injuries from firearm assault: United States, 2003–2012. American Journal of Public Health, 107(8), 1324–1328.
- Fielding, A. H., & Bell, J. F. (1997). A review of methods for the assessment of prediction errors in conservation presence/absence models. *Environmen*tal Conservation, 24(1), 38–49.
- Glaeser, E. L., & Shleifer, A. (2002). Legal origins. The Quarterly Journal of Economics, 117(4), 1193–1229.
- Goldstein, A. P. (1994). The ecology of aggression. New York: Plenum.
- Gove, W. R., Hughes, M., & Geerken, M. (1985). Are uniform crime reports a valid indicator of the index crimes? An affirmative answer with minor qualifications. *Criminology*, 23(3), 451–502.
- Hong, L., & Davison, B. D. (2010). Empirical study of topic modeling in twitter. In Proceedings of the first workshop on social media analytics.
- Jena, A. B., Sun, E. C., & Prasad, V. (2014). Does the declining lethality of gunshot injuries mask a rising epidemic of gun violence in the United States? *Journal of General Internal Medicine*, 29(7), 1065–1069.
- Kim, J., He, Y., & Park, H. (2014). Algorithms for nonnegative matrix and tensor factorizations: A unified view based on block coordinate descent framework. *Journal of Global Optimization*, 58(2), 285–319.

- Kuang, D., & Park, H. (2013). Fast rank-2 nonnegative matrix factorization for hierarchical document clustering. In Proceedings of the 19th ACM SIGKDD international conference on Knowledge discovery and data mining.
- Lee, D. D., & Seung, H. S. (1999). Learning the parts of objects by non-negative matrix factorization. *Nature*, 401(6755), 788–791.
- Legendre, P., & Legendre, L. (2012). *Numerical ecology* (3rd ed.). Oxford: Elsevier. Maltz, M. D., & Targonski, J. (2002). A note on the use of county-level UCR data. *Journal of Quantitative Criminology, 18*(3), 297–318.
- Manning, C. D., Raghavan, P., & Schütze, H. (2008). Introduction to information retrieval. Cambridge: Cambridge University Press.
- Nolan, J. J., Haas, S. M., & Napier, J. S. (2011). Estimating the impact of classification error on the "statistical accuracy" of uniform crime reports. *Journal of Quantitative Criminology*, 27(4), 497–519.
- Rajman, M., & Besançon, R. (1998). Text mining: Natural language techniques and text mining applications. In S. Spaccapietra & F. Maryanski (Eds.), *Data mining and reverse engineering: Searching for semantics* (pp. 50–64). IFIP TC2 WG2.6 IFIP seventh conference on database semantics (DS-7) 7–10 October 1997, Leysin, Switzerland. Boston, MA: Springer US.
- Ratcliffe, J. H. (2015). Towards an index for harm-focused policing. *Policing*, *9*(2), 164–182.
- Sherman, L. W. (2011). Al capone, the sword of damocles, and the policecorrections budget ratio. Criminology & Public Policy, 10(1), 195–206.

- Steinbach, M., Karypis, G., & Kumar, V. (2000). A comparison of document clustering techniques. In KDD workshop on text mining.
- Tibshirani, R., & Walther, G. (2005). Cluster validation by prediction strength. Journal of Computational and Graphical Statistics, 14(3), 511–528.
- Webb, E., Wyatt, J. P., Henry, J., & Busuttil, A. (1999). A comparison of fatal with non-fatal knife injuries in Edinburgh. *Forensic Science International*, 99(3), 179–187.
- Wilson, J. Q., & Kelling, G. (1982). Broken windows: The police and neighborhood safety. The Atlantic Monthly, 127, 29–38.
- Wright, R. T., & Decker, S. H. (1997). Armed robbers in action: Stickups and street culture. Boston: Northeastern University Press.
- Wright, R., Logie, R. H., & Decker, S. H. (1995). Criminal expertise and offender decision making: An experimental study of the target selection process in residential burglary. *Journal of Research in Crime and Delinquency*, 32(1), 39–53.
- Xu, W., Liu, X., Gong, Y. (2003). Document clustering based on non-negative matrix factorization. In *Proceedings of the 26th annual international ACM SIGIR conference on research and development in information retrieval.*

# Submit your manuscript to a SpringerOpen<sup>®</sup> journal and benefit from:

- Convenient online submission
- ► Rigorous peer review
- Open access: articles freely available online
- ► High visibility within the field
- Retaining the copyright to your article

Submit your next manuscript at > springeropen.com